This is Exhibit

referred to in the

affidavit of

sworn before me, this Representing Management Exclusively in Workplace Law and Related Litigation

iackson|lewis

Jackson Lewis P.C. 520 Pike Street Sulte 2300 Scattle, WA 98101 Tel. 206 405 0404 Fax. 206 405-4450 www.lacksoniewis.com

AUBANN NY AUSTOCEROUP, NA GREENVILLE, SC ATLANTA, GA AUSTIN, TX BALTIMORE, MD BIRMINGHAM, AI BOSTON, MA CHICAGO, R CINCINNATE OH CLIVELAND, OU DÁH AS, TX DAYTON, OH DENVER, CO

DETROIT, ME

GRAND RADIE CAY OF WORLEASS HARTFORD, CT HOUSTON, TX INDIANAPOLIS, IN JACKSONVELLE, 13 LAS VEGAS, NY LONG BLAND, NY LOS ANGELES, CA MEMPHIS, TN MAME FI MILWAUKTE, WT MINNEAPAUS MN MORRISTOWN, NI

NORFOLK, VA. ORLANDO, SI OVERLAND PARK, KS PUREADELPHIA, PA PHOENEX, AZ PITTSBURGIL PA PORTLAND, OR PORTSMOUTH, NH PROVIDENCE, 31 KALEIGH-DURHAM, NO

NEW YORK, NY

SACRAMENTO, C. or A Commissioner for taking affidavits SANTRANCISCO, C. SAN BIAN, PR SEATHE WA STAMFORD, CT TAMPA, FL WASIENGTON, DC REGION WHITE PLANS, SY

My DIRECT DIAL IS: 206,626,6411 MY EMAIL ADDRESS IS: BARRY.JOHNSRUD@JACKSONLEWIS.COM

February 9, 2015

This is Exhibit

sworn before me. this

a commissioner for taking alti-

VIA E-MAIL & U.S. MAIL

Kelly Kane Industrial Relations Agent Washington Department of Labor and Industries **Employment Standards Program** 901 N Monroe Street Suite 100 Spokane, Washington 99201 kelly.kane@lni.wa.gov

Re:

Spokane Chiefs

Response to December 30, 2014 Inquiry

Dear Ms. Kane:

This letter is in response to your December 30, 2014 letter requesting additional information from hockey teams operating within the Western Hockey League (WHL) in the state of Washington. This letter contains the Spokane Chiefs' responses to your inquiries. We feel that it is important to note that the Spokane Chiefs provide each amateur athlete on its team with extensive benefits including an education, sports training, travel, equipment, and access upon graduation to a post-secondary academic scholarship. The players are in the same position as other amateur athletes playing in elite amateur sport leagues on their high school teams or in the NCAA - many of whom receive the same type of benefits. Moreover, the Spokane Chiefs' players and their families - like those playing football, basketball, baseball, and soccer for the University of Washington and their respective families - know that they have entered into an agreement to play amateur athletics at the highest level of competition without becoming professionals. None of these amateur athletes are employees of their respective teams or schools, and neither the players, their parents, the team, nor the WHL have ever understood otherwise.



Page 2

The Spokane Chiefs hockey club has been operating in the same manner under the law since 1985 when they started in Spokane. For approximately 30 years, the Spokane Chiefs have provided an outlet for skilled and talented amateur hockey players to play at the highest level of amateur hockey.

The Spokane Chiefs provide the following responses to L&I's specific inquiries:

Inquiries Regarding Players

Inquiry No. 1. Please describe how players join your team.

Response to Inquiry No. 1. In general, the Spokane Chiefs scout and recruit amateur athletes in a similar manner to NCAA schools. While some players are drafted as part of the WHL Bantam Draft, others are invited to a training camp where they try out for the team. Players ultimately join the Spokane Chiefs by signing or their parents signing a WHL Standard Player Agreement, a copy of which was provided to L&I on February 19, 2014 with the response from the WHL and Affiliated Teams. Players are not eligible to be on the Spokane Chiefs protected list until the year of their 15th birthday.

Inquiry No. 2. What restrictions, if any, are there on a player's ability to play for other hockey teams while playing for your team?

Response to Inquiry No. 2. Players are eligible to play at whatever level of amateur hockey they choose. The WHL is a top amateur hockey league. Once a player is placed on the Spokane Chiefs' roster, he is not eligible to play for another team, unless he is released, traded or assigned to a lower category of hockey. Prior to becoming a player on the active roster, a player will normally continue his development at either the Midget or Junior A or B level.

Inquiry No. 3. Can a player be traded, promoted, or demoted from your team? Explain how such a process works.

Response and Objection to Inquiry No. 3. Players can be traded within the WHL. However, trades are rare, especially for high school players. The system of drafts and trades is needed to balance the level of competition in the league to maximize the development of the players. However, there are neither promotions nor demotions. A player may be assigned to a lower category of hockey for further development. A player who signs an NHL contract may also join an NHL Club as an underage player.

Inquiry No. 4. How many players from the 2013-14 season remained on your team for the current season (2014-2015)?

Response to Inquiry No. 4. 15.

Inquiry No. 5. What restrictions, if any, apply to the number of 15, 16 and 17 year old players a team may have?

Response to Inquiry No. 5. The WHL does not restrict the number of 17-year-old players on the Spokane Chiefs' roster. The WHL limits the number of 16-year-old players permitted to play in the WHL to 88 players in total. The WHL only allows 15-year-old players to participate in a 5-game tryout or following the conclusion of their non-WHL hockey season. This usually occurs if the team happens



to be near the player's hometown, or if another player is recovering from an injury and a short-term substitution is needed.

Inquiry No. 6. Please provide name and contact information for all 15, 16 and 17 year olds that have signed standard player agreements for last season (2013-2014) and the current season (2014-2015).

Response and Objection to Inquiry No. 6. The Spokane Chiefs object to this inquiry on the grounds that it requests confidential information for minor individuals. Without waiving this objection, below is a chart containing the contact information for the parents/ guardians of relevant 15-, 16-, and 17-year-old players:

Minor Player	Parents/ Guardians	Contact Information for Parents/ Guardians
Tyson Verhelst	Bruce Verhelst	blverhelst@gmail.com; 204.724.4061
1 your verness	Leslee Verhelst	blverhelst@gmail.com; 204,573.1293
Tyson Helgesen	Tom Helgesen	tom@abnorth.com; 780.835.0059
, system	Diana Helgesen	diana.helgesen@albertahealthservices.ca; 780.835.0177
Evan Fiala	Eddie Fiala	fiala@sasktel.net; 306.230.6826
	Julic Fiala	julie fiala@hotmail.com; 306.230.4187
Jordan Henderson	Jayson Henderson	jjjdudeh@hotmail.com; 778.892.8040
	Brenda Poole	778.896.5225
Kailer Yamamoto	Russ Yamamoto	russandleann@msn.com; 509.499.5972
	LeAnn Yamamoto	russandleann@msn.com; 509.280.3459
Hudson Elynuik	Pat Elynuik	<u>camson@shaw.ca;</u> 403.813.3184
,	Colleen Elynuik	ccjph@shaw.ca; 403.542.1907
Curtis Miske	Don Miske	blanx@telusplanet.net; 780.964,0004
	Darla Miske	donmis@shaw.ca; 780.916.7172

Inquiry No. 7. Please provide one copy of a signed player agreement from this season or last season. If any player agreement from this season or last season differs from the standard agreement, please provide that.

JHY



Kelly Kane Washington Department of Labor and Industries February 9, 2015

Page 4

Response to Inquiry No. 7. Attached as Exhibit 1, please find an executed player agreement between the Spokane Chiefs and Tyson Helgesen. The Chiefs are prohibited by League rules from making a different arrangement with any player and adhere to this rule.

Inquiries Regarding Scheduling and Play Time

Inquiry No. 8. Please describe the annual schedule for the last WHL season, and the players' responsibilities under the schedule.

Response to Inquiry No. 8. For the 2013-2014 Season, the Spokane Chiefs began training camp and tryouts on August 21, 2013.

Following training camp, the Spokane Chiefs participated in seven pre-season exhibition games as follows: (1) August 30, 2013, against the Portland Winterhawks, in Everett, Washington; (2) August 31, 2013, against the Everett Silvertips, in Everett, Washington; (3) September 1, 2013, against the Seattle Thunderbirds, in Everett, Washington; (4) September 6, 2013 against the Kootenay Ice in Kennewick, Washington; (5) September 7, 2013, against the Tri-City Americans, in Kennewick, Washington; (6) September 11, 2013, against the Tri-City Americans, in Cheney, Washington; and (7) September 14, 2013, against the Tri-City Americans, in Kennewick, Washington.

Following pre-season, the Spokane Chiefs then played 72 regular season games as follows:

Date	Date Opponent	
Sep 21, 2013	@ Tri-City Americans	Won 6-2
Sep 24, 2013	@ Victoria Royals	Won 6-2
Sep 25, 2013	@ Victoria Rovals	<u>Won 6-1</u>
Sep 28, 2013	Tri-City Americans	Won 2-1
Oct 02, 2013	@ Portland Winterhawks	Lost 6-4
Oct 05, 2013	@ Everett Silvertips	Won 1-0 (OT)
Oct 08, 2013	Kelowna Rockets	Won 6-3
Oct 11, 2013	@ Edmonton Oil Kings	Lost 4-1
Oct 12, 2013	@ Red Deer Rebels	Won 3-2
Oct 13, 2013	@ Calgary Hitmen	Won 3-2 (SO)
Oct 16, 2013	Swift Current Broncos	Won:5-1
Oct 18, 2013	Everett Silvertips	Won 4-2
Oct 19, 2013	Victoria Royals	Lost 4-1
Oct 25, 2013	Brandon Wheat Kings	Won 7-1
Oct 26, 2013	Portland Winterhawks	Lost 4-3
Oct 30, 2013	Kamloops Blazers	Lost 5-4
Nov 01, 2013	@ Vancouver Giants	Won 6-4
Nov 02, 2013	Portland Winterhawks	Lost 3-1
Nov 06, 2013	@ Medicine Hat Tigers	Won 5-4 (OT)
Nov 08, 2013	@ Lethbridge Hurricanes	Won 6-2



Date	Opponent	Result
Nov 09, 2013	@ Kootenay Ice	Lost 3-2
Nov 15, 2013	Prince George Cougars	Won 5-2
Nov 16, 2013	Regina Pats	Lost 3-2 (SO)
Nov 20, 2013	Vancouver Giants	Won 5-4 (OT)
Nov 22, 2013	@ Portland Winterhawks	Lost 6-4
Nov 23, 2013	Tri-City Americans	Won 4-3 (OT)
Nov 29, 2013	Portland Winterhawks	<u>Lost 6-3</u>
Nov 30, 2013	@ Tri-City Americans	Lost 2-1 (SO)
Dec 01, 2013	Seattle Thunderbirds	Lost 5-1
Dec 04, 2013	Saskatoon Blades	Won 2-1
Dec 06, 2013	Seattle Thunderbirds	Lost 7-3
Dec 07, 2013	@ Seattle Thunderbirds	Lost 4-2
Dec 11, 2013	Everett Silvertips	Won 5-3
Dec 14, 2013	Prince George Cougars	Won 6-3
Dec 15, 2013	@ Everett Silvertips	Won 2-0
Dec 27, 2013	@ Kootenay Ice	Won 6-4
Dec 28, 2013	Kootenay Ice	Lost 2-1
Dec 31, 2013	@ Tri-City Americans	Won 4-2
Jan 03, 2014	Victoria Royals	Won 5-3
Jan 04, 2014	Everett Silvertips	Won 3-2 (OT)
Jan 10, 2014	Kamloops Blazers	Won 6-3
Jan 11, 2014	@ Seattle Thunderbirds	Lost 4-3 (OT)
Jan 14, 2014	Seattle Thunderbirds	Lost 1-0 (OT)
Jan 17, 2014	@ Everett Silvertips	Won 2-1
Jan 18, 2014	@ Tri-City Americans	Lost 3-1
Jan 19, 2014	@ Portland Winterhawks	Lost 5-0
Jan 24, 2014	Moose Jaw Warriors	Won 3-1
Jan 25, 2014	Tri-City Americans	Won 2-1 (SO)
Jan 28, 2014	@ Kamloops Blazers	Won 6-3
Jan 29, 2014	@ Kelowna Rockets	Won 6-5 (SO)
Jan 31, 2014	@ Portland Winterhawks	Lost 6-0
Feb 01, 2014	@ Everett Silvertips	Lost 5-4 (OT)
Feb 05, 2014	Seattle Thunderbirds	Lost 4-0
Feb 07, 2014	@ Seattle Thunderbirds	Lost 4-0
Feb 08, 2014	@ Tri-City Americans	Won 7-3
Feb 09, 2014	@ Everett Silvertips	Lost 3-2
		V.

Lost 2-1

Feb 12, 2014 Kelowna Rockets



Date	Opponent	Result
Feb 15, 2014	Tri-City Americans	Won 7-0
Feb 16, 2014	Everett Silvertips	Won 5-3
Feb 19, 2014	Prince Albert Raiders	Lost 4-1
Feb 21, 2014	@ Kootenay Ice	Lost 3-2 (SO)
Feb 22, 2014	Kootenay Ice	Won 6-3
Feb 23, 2014	Kamloops Blazers	Won 9-4
Feb 28, 2014	Portland Winterhawks	Lost 2-0
Mar 01, 2014	Tri-City Americans	<u>Lost 3-0</u>
Mar 05, 2014	@ Kelowna Rockets	<u>Lost 3-1</u>
Mar 07, 2014	@ Prince George Cougars	Won 4-2
Mar 08, 2014	@ Prince George Cougars	Won 8-0
Mar 11, 2014	@ Seattle Thunderbirds	Won 6-4
Mar 12, 2014	Everett Silvertips	Lost 4-2
Mar 14, 2014	Tri-City Americans	Won 4-3 (SO)
Mar 15, 2014	@ Tri-City Americans	Lost 3-0

The Spokane Chiefs then played four post-season games as follows:

- March 22, 2014, against the Victoria Royals in Victoria, British Columbia;
- March 23, 2014, against the Victoria Royals in Victoria, British Columbia;
- March 26, 2014, against the Victoria Royals in Spokane, Washington;
- March 27, 2014, against the Victoria Royals in Spokane, Washington;

Players are obligated to attend all games and practices for the team. They are also expected to comply with school obligations, as well. Players are subject to discipline, including a suspension, if they fail to meet their academic responsibilities.

Inquiry No. 9. Do the players adhere to a standard practice schedule from week to week? If so, please describe.

Response to Inquiry No. 9. In general, the players, like other amateur athletes playing team sports, adhere to a standard practice schedule. See Exhibit 2 (Monthly Calendars). It is important to note that nearly all amateur athletic programs, particularly those with a high level of competition, have standard practice schedules week to week. Compare http://www.azcentral.com/story/sports/college/asu/2014/07/22/asu-releases-football-practice-schedule/12996019/ (Arizona State University's August 2014 Practice Schedule (excluding weight lifting and film sessions), with Exhibit 2.

Inquiry No. 10. Please describe a player's schedule on home game day and an away game day.



Inquiry No. 18. If players live with families in the community, how are those families compensated?

Response to Inquiry No. 18. All Host Families receive two full season tickets, complimentary parking to the games, and \$300 per month to help cover food costs and other incidentals.

Inquiry No. 19. Do players receive any other housing benefits? If yes, please describe:

Response and Objection to Inquiry No. 19. No.

Inquiry No. 20. How much are the monetary stipends the players receive?

Response and Objection to Inquiry No. 20. All players receive a monthly expense reimbursement of up to a maximum of \$250.00.

Inquiry No. 21. How are the stipends paid? (by check? How frequently?)

Response and Objection to Inquiry No. 21. The monthly expense reimbursement is processed by check or direct deposit to the player's accounts, whichever the player prefers.

Inquiry No. 22. Does the amount of a player's stipend vary from year to year?

Response and Objection to Inquiry No. 22. No. Regardless of age, the players receive a maximum monthly expense reimbursement of \$250.00 for travel and training related expenses.

Inquiry No. 23. Do the players receive bonuses during the course of the season? If so, what are the criteria for receiving bonuses?

Response and Objection to Inquiry No. 23. Players do not receive bonuses.

Inquiry No. 24. What type of visas, if any, do players have to obtain to play for the team in the United States?

Response to Inquiry No. 24. Canadian and European players obtain P-1 VISAS.

Inquiry No. 25. Do the players receive a 1099 and/or a W-2 tax form?

Response and Objection to Inquiry No. 25. No.

Inquiry No. 26. Do players receive any other form of financial assistance other than that described above?

Response to Inquiry No. 26. The Spokane Chiefs pay the airfare for players to travel home at Christmas time. The Spokane Chiefs also reimburse players for travel expenses to and from Spokane at the beginning and end of the season. Further, players have a "gas allowance" for certain types of car travel. See Exhibit 7 (Gas Allowance Memo).

Educational Information



Inquiry No. 27. Do any of your current players attend high school in Washington State? If so, please identify those players.

Response and Objection to Inquiry No. 27. Yes, Tyson Verhelst, Tyson Helgesen, Evan Fiala, Jordan Henderson, Kailer Yamamoto, and Hudson Elynuik attend high school in Washington State.

Inquiry No. 28. Are any accommodations made to a high school student's schedule to facilitate their hockey schedule?

Response and Objection to Inquiry No. 28. Players often take early morning classes so they complete their schooling in the early afternoon prior to practices and games.

Inquiry No. 29. Do the players receive any high school credit for their hockey play?

Response to Inquiry No. 29. Yes. Some players receive physical education credit. Please note that while the players attend high school in Washington, for those who reside within Canada, they usually claim high school credits at their local high school there, not in Washington.

Inquiry No. 30. For high school students, what educational expenses does the team or league provide for?

Response to Inquiry No. 30. Aside from the scholarship program referenced in the February 19, 2014 Position Statement, on an individual basis, the Spokane Chiefs pay for certain high school expenses incurred by players if the expenses are over and above what the players would have had to pay at home for the same course. Players also receive financial assistance if they wish to take post-secondary courses while playing. Tutoring is also provided for the players as maybe required.

Inquiry No. 31. What kind of college scholarships are offered by the league and/or individuals teams?

Response to Inquiry No. 31. See Position Statement, at pp 4-5 (Feb. 19, 2014) (describing WHL Post-Secondary Academic Scholarship).

Inquiry No. 32. What restrictions, if any, apply to the how the players may use the college scholarships, such as limits on courses of study or time frames for use of the scholarships?

Response to Inquiry No. 32. The WHL Scholarship is guaranteed to each player through him and his parent or guardian signing a WHL Standard Player Agreement, provided he does not sign a professional hockey contract in the NHL or with a top-level European club. Players are allowed to play one season of minor professional hockey (AHL, e.g.) before activating the scholarship. Also, while using his WHL Scholarship, the player must remain a full-time student and must maintain passing grades. The value of the scholarship can be applied to any post-secondary institution or career enhancing program. The value of the tuition is based on the player's home province publicly funded university or college. The scholarship must be activated no later than 18 months following the player's final year of eligibility as a 20 year old in the WHL.

Inquiry No. 33. How many players have accessed and used the available scholarships in the last 3 years? At what institutions?



Response to Inquiry No. 33. In the last 3 years, 546 WHL players have received WHL scholarships at 118 post-secondary institutions. These scholarships are administered by the WHL.

Post WHL

Inquiry No. 34. In the last three years, how many players from your team have gone on to play in the National Hockey League or other professional hockey league after their career in the WHL?

Response to Inquiry No. 34. From the 2011-2012, 2012-2013, and 2013-2014 seasons, a total of nine former Spokane Chiefs have gone on to play professional hockey in either the National Hockey League or other professional hockey leagues.

Inquiry No. 35. In the past three years, how many players from your team have gone on to play college hockey in Canada or elsewhere?

Response to Inquiry No. 35. From the 2011-2012, 2012-2013, and 2013-2014 seasons, a total of eight former Spokane Chiefs have gone on to play university hockey in Canada or elsewhere.

Inquiry No. 36. In the past three years, have any of your former players sought to have their NCAA eligibility restored?

Response to Inquiry No. 36. The Spokane Chiefs are not aware of any players from the 2011-2012, 2012-2013, and 2013-2014 seasons who sought to have their NCAA eligibility restored.

Team Information

Inquiry No. 37. Please describe your team's ownership structure.

Response to Inquiry No. 37. The Spokane Chiefs (Hat Trick, Inc.) is owned by a private ownership group consisting of nine individuals and two family trusts.

Inquiry No. 38. Are you associated, formally or informally, with any other amateur, professional, or semi-professional hockey leagues in the United States or Canada?

Response to Inquiry No. 38. The Spokane Chiefs are a member club of the Western Hockey League (WHL). The WHL is a member of the Canadian Hockey League (CHL). The WHL and the CHL are registered members of Hockey Canada, the national governing body of amateur hockey in Canada. The WHL Washington and Oregon based Clubs are registered members of U.S.A. Hockey, the national governing body of amateur hockey in the United States. The CHL and WHL have an agreement with the National Hockey League (NHL) regarding players drafted to play professional hockey.

Inquiry No. 39. Do you receive payments from professional hockey leagues or teams either directly or indirectly through the WHL? If so, please describe what those payments are related to?

Response to Inquiry No. 39. Through the NHL/CHL agreement referenced in Response and Objection to Inquiry No. 38, the WHL receives a development grant from the NHL which provides financial assistance for player development and education, coaching and officiating development and health and wellness programs.



Inquiry No. 40. What was team's gross revenue from ticket sales last season (2013-2014)?

Objection to Inquiry No. 40. The Spokane Chiefs object to this inquiry as it is irrelevant to L&I's investigation and the central question whether or not the player relationship is employment or some other relationship. This information also has no bearing upon any question that would affect any matter to be investigated or any relief to be sought. The Spokane Chief's gross revenues from ticket sales last season (2013-2014) has no relation to L&I's investigation in this case, which concerns whether the Spokane Chiefs are employing minors in violation of the child labor rules under WAC 296-125. The Spokane Chiefs respectfully decline to respond to this inquiry.

Inquiry No. 41. What is the gross revenue for ticket sales to date, for this season?

Objection to Inquiry No. 41. The Spokane Chiefs object to this inquiry as it is irrelevant to L&I's investigation and the central question whether or not the player relationship is employment or some other relationship. This information also has no bearing upon any question that would affect any matter to be investigated or any relief to be sought. The Spokane Chief's gross revenues from ticket sales this season (2014-2015) has no relation to L&I's investigation in this case, which concerns whether the Spokane Chiefs are employing minors in violation of the child labor rules under WAC 296-125.

Inquiry No. 42. What was the total attendance last season (2013-2014)?

Response to Inquiry No. 42. The total attendance for Spokane Chiefs' 36 home games during the 2013-2014 regular season was 226,792 people (including playoff games). By way of comparison, the total attendance for the University of Washington Huskies' 7 home football games in 2013 was 481,384 people. See Exhibit 8 (2013 National College Football Attendance Records).

Inquiry No. 43. What was the average per game attendance for the 2013-2014 season?

Response and Objection to Inquiry No. 43. The average per game attendance for the Spokane Chiefs in the 2013-2014 regular season was 5,968 people. By way of comparison, the average per game attendance for the University of Washington Huskies' 7 home football games in 2013 was 68,769 people. See Exhibit 8 (2013 National College Football Attendance Records).

Other

Inquiry No. 44. Provide any other information you feel will be helpful in this investigation.

Response and Objection to Inquiry No. 44. See Position Statement (Feb. 19, 2014). We remain willing to cooperate in this investigation should you have follow up inquiries. I would appreciate the chance to have a substantive discussion with you and any other decision makers on the investigation. I am willing to fly to Spokane for this purpose.



Sincerely, JACKSON LEWIS P.C.

Barry Alan Johnsrud Attorneys for Spokane Chiefs

Attachments

cc: David A. Nenni (david.nenni@jacksonlewis.com)

4835-8155-6001, v. 1

WHL 08/2013



WESTERN HOCKEY LEAGUE STANDARD PLAYER AGREEMENT

EXECUTION SCHEDULE



Agreement dated effective March 19, 2014

Between the Spokene Chiefe, hereinafter referred to as the "Club",

a member franchise of the Western Hockey League, hereinsfter referred to as the "WHL",

And Tyson Helgeson, hereinafter referred to as the "Player".

The parties hereto mutually covenant and agree to the following:

1. Interpretation

- (a) "Agreement" or "this Agreement" means this agreement between the Club and the Player and is includive of the WHL Standard Player Agreement Terms and Conditions Schedule.
- (b) The WHI. Standard Player Agreement Terms and Conditions Schedule (hereinafter referred to as the "Terms and Conditions Schedule") is hereby incorporated by reference and forms part of this Agreement.
- (c) Words and phrases not defined in this WHL Standard Player Agreement have the meaning ascribed to them in the Terms and Conditions Schedule.
- (d) The "Wall Scholarship Program" has the meaning ascribed to that term in the Terms and Conditions Schedule.
- 2. Term: Subject to the terms and conditions of this Agreement, the Player hereby agrees to play hockey for the club for a period of five years commencing with the 2013 to 2014 Hockey Season and ending with the 2017 to 2018 Hockey Season (the "Term"). For the purposes of this paragraph and this Agreement, the "Hockey Season" means the period that commences each year at the start of training camp, includes pre-season and regular season games and ends on the date of the Club's last game during the WHL regular season, the playoffs or the Memorial Cup Championship, whichever is letter.
- Player Reimbursement for Travel or Training Related Expenses: Any and all amounts received by the
 Player under this part shall be strictly and solely provided for and related to the reimbursement of
 travel or training expenses.

The Club acknowledges that the Player is required to incur travel and training expenses while playing for the Club during the Hockey Season and during the olf-xeason. Provided the Player is on the Club's active player roster, the Club agrees to reimburse the Player during the Hockey Season, commencing on September 15 for a portion of such expenses, subject to any further limitations, restrictions or provision herein, to a maximum monthly amount of \$250.00 in the currency of the country in which the Club is located during every month of the Hockey Season.

OCKEY SEASON	Monthly Expanse Reimbursement	Monthly Overage
2013 2014	\$250.00	
2014/2015	\$ 250.00	
2015 2016	6 250.00	••
2016/2017	\$ 260.00	
2017 2018	8 250,00	\$350,00

1

2014-03-19 12:58

CLEAR PRAIRIE GRAVEL 7808355752>>

03/19/2014 11:16

P\$/6

M34: 08/2013

Travel, Training, Room and Board, Education - Current Player: To pay or cause to be paid, the reasonable expenses in accordance with the provisions of Article 2 of the Terms and Conditions Schedule associated with the following:

- (a) the Player's room and board;
 (b) the Player's traval expenses incurred;
 (i) or moving from his normal and regular place of residence to the city where the Club located for the purpose of reporting to the Club at the commencement of each lockey Sesson:
 - h returning to his normal and regular place of residence following the conclusion of ach Hockey Season; and
 - or one return trip during the Christmas holiday season of each Hockey Season from ne city where the Club is located to his normal and regular place of residence;
- (c) the Player's enrollment in a high school or post-secondary educational institution, for the fell and winter term, including tuition teas, compulsory student fees and textbooks directly related to the Player's course of study; and
- (d) tutors and educational advisors as deemed reasonably necessary to assist the Player in his academic studies during the academic year.

- 4. WHL Scholarship Program Graduate Pleyer:

 (a) In accordance with the provisions of Article 3 of the Terms and Conditions Schedule, the WHI agencs to reimburse or cause to be paid, the Player's educational expenses to enroll in and attend a designated publicly funded post secondary educational institution based on the assessment for a full-time student, following completion of the period that the Player plays hockey in the WHL, including tuition fees, compulsory student fees, and textbooks directly related to the Player's course of study of which payment will be made in the currency of the country where the designated publicly funded post-secondary institution is located in accordance with tuition and fees published in the official calendar of that year.
 - (b) The Player designates the following publicly funded post-secondary educational institution in a province of Canada or a state of the United States of America where the Player normally and regularly resides, as the "designated post-secondary educational institution" for the purposes of paragraph 3.1 in the Terms and Conditions Schedule;

University of Alberta (Name of Post Secondary Institution)

- 6. Binding Commitment: The parties hereto hereby accept and agree to the terms, conditions, covenants, agreements and obligations of each other set forth and contained in this Agreement.
- 6. Time: Time shall be of the essence of this Agreement.
- Entire Agreement: This Agreement, inclusive of the Terms and Conditions Schedule which is incorporated herein by reference and forms part hereof, constitutes the whole and entire agreement between the parties horeto end cancels and suppresedes any oral and prior agreements, undertakings, detarations, representations and warranties, written or verbal, between the parties hereto.
- 8. Governing Law: This Agreement shall be governed by and construed in accordance with the laws of the province of Canada or the state of the United States of America, as applicable, where the Club is loosted.
- Acknowledgement: Each of the Player and, if applicable, the Player's parent or guardien who is a signetory to this Agreement, acknowledges that he has read and understands the contents of this Agreement.

2014-03-19 12:08 F 7 0 6 :

CLEAR PRAIRIE GRAVEL 7808355752 >>

03/19/2014 11:1/

#995 P.004/005

WHL 08/2013

In Witness Whereof the parties have executed this Agreement effective as of the date set forth above and ere in agreement with all terms and conditions contained herein:

WHL MEMBER CLUS:

Spokane Chiefs

March 19, 2014

Date of Execution

Tim Speltz

General Manager

Address: W 700 Mellon Ave. Spokene, WA USA 99201

Phone No: 609-328 D450

Email: fanmeil@spokenechiefs.com

Fax No: 609-328-7608

PLAYER:

Tyson Holgesen

Print Name : Player

Metch 19, 2014

Date of Execution

Signature - Player

Hote: in the Provinces of Atento

Date of Birth: 6/19/1997

Home Address: Box #29 Fairview AB TOH 1LO

Phone No: 780-835-5808

Email:helgy06@hotmail.com

itad. Sastainteens and Atheria and the States of Whitington and Englan. A patient of putation studi execute this Agramman is, as the amount of the Agramman is, as the amount of BADA Consisted, a patient or grander muss execute this reason of the Agramman Island, a patient or grander muss execute this reason of the Agramman Island State, the Agramman Island States of execution of the Agreement to Agreement II, at the time of exec

PARENT OR GUARDIAN OF FLAYER:

Tom and Dian Helgeson Player's Parent or Guardian March 19, 2014

Date of Execution

- Pipyer's Rarent or Guardian

Witness as to Signuture of Flayor's Parent or Guardian

Address of Player's Parent or Guardian: Box 429 Fairview AB TOH 1LO

Phone No:780-835-5508

Emall:tom@ebnorth.com

APPROVED BY WESTERN HOCKEY LEAGUE:

Ron Robison

Print Name

March 19, 2014

WHL Commissioner

Date of Execution

WHL

Signature -

WHL Office Address: 2424 University Drive NW, Calgary, Alberta, Canada T2N 3Y9 Phone No: (403)693-3030 Fex No: (403)693-3031 e-mail: info@whi.os

3

EXHIBIT 1

EXHIBIT 2

August 25th – September 14th

MONDAY	TUESDAY	WEDNESDAY	THURSDAY	FRIDAY	SATURDAY	SUNDAY
8/25	8/26	8/27	8/28	8/29	8/30	8/31
9:30-11am Head & Shoulder Shots 9:30-11am Equipment fitting 9:30-11am Medical (Todd)	9:30am Goaltender Session 11:00am Practice Post Practice Workout Baseline Testing	9:30am Goaltender Session 11:00am Practice Post Practice Workout Baseline Testing	9:30am Goaltender Session 11:00am Practice Post Practice Workout Baseline Testing	Travel to Everett 3pm vs. Portland @ Everett	7pm vs. Everett @ Everett	3pm vs. Seattle @ Everett 6pm Travel back to Spokane
MONDAY	TUESDAY	WEDNESDAY	THURSDAY	FRIDAY	SATURDAY	SUNDAY
9/1	9/2	9/3	9/4	9/5	9/6	9/7
DAY OFF LABOR DAY	1pm Practice(Eagles) 5:30-7:00 S/T Pickup	1st day of school 1pm Practice (Eagles)	Travel to Tri 3pm vs. Seattle @ Tri	1pm Practice (Eagles)	Travel to Tri 7pm vs. Tri @ Tri	DAY OFF
MONDAY	TUESDAY	WEDNESDAY	THURSDAY	FRIDAY	SATURDAY	SUNDAY
9/8	979	9/10	9/11	9/12	9/13	9/14
1pm Practice (Eagles)	Coach's Seminar (Calgary) Ipm Practice (Eagles) 4pm Study Hall	1pm Practice (Eagles)	4:15pm Bus to EWU from Arena 7pm Tri @ Spokane (EWU)	1pm Practice (Eagles)	7pm Spokane @ Tri	DAY OFF



SEPTEMBER 2014

The second of th

SUNDAY	MANDAY		WEDNESDAY		FRIDAY	CATUDDAY
SUNDAY	MONDAY	TUESDAY	WEDNESDAY		FRIDAY	SATURDAY
	1	2	3	4	5	6
				Tri C	ities Preseason Tourn	nament
				3pm Spokane vs.		
	Labor Day			Seattle		@ Tri Cities
7	8	9	10	11	12	13
				vs. Tri @ Eastern		@ Tri Cities
14	15	16	17	18	19	20
						@ TRI CITIES
21	22	23	24	25	26	27
21	22	23	Arena	Arena	Arena	21
			7 11 01 10	, world	/ TOTA	
					·	
				Jon personality	10:30am- 12:00pm	
AND THE PROPERTY OF THE PROPER				assessments	Jon player meeting	
		5:00pm Study Hall				TRI CITIES
28	29	30				
ALC: No. of the Control of the Contr		Eagles				
T-P-STATE CONTROL OF THE CONTROL OF						
		A CONTRACTOR OF THE CONTRACTOR				
		5.00 011-11-11				
		5:00pm Study Hall				



1/12/2015

OCTOBER 2014

SUNDAY	MONDAY	TUESDAY	WEDNESDAY	THURSDAY	FRIDAY	SATURDAY
		kaannan eesta ja sa		2 Arena	3	4
				6:00pm Player/HF Meeting		
			Chapel		@KOOTENAY	PRINCE GEORGE
5	6 Arena	7 Arena 12:15pm -1:00pm Jon	8 Eagles	9 Eagles	10	11 Arena
Day Off		/ Players Self- Regulation (Jon)				
Booster Club 5pm Eagles Club			Skate with the Chiefs 5:45-7:15pm Eagles		SEATTLE	
12	13 Arena Travel to Seattle	14	15	16 Arena	17	18
Day Off		@SEATTLE	SEATTLE		KELOWNA	EVERETT
19	20	21	22	23	24	25
Day Off	Arena 3:30pm Video Production-Promotions Cole Hamblin	Arena 12:15pm -1:00pm Jon / Players Decision Making (Pickering)	Early travel to Everett		24	29
		5pm Study Hall	@EVERETT		@SEATTLE	KOOTENAY
26 Day Off	27 Arena Ryan Cyr (til 11/2)	28 Arena 12:15pm -1:00pm Jon / Players Time Management (Fitzgerald)	29	30 Arena	31 Arena	
		5pm Study Hall	EDMONTON	Chapel		

200

1/12/2015

NOVEMBER 2014

SUNDAY	MONDAY	TUESDAY	WEDNESDAY	THURSDAY	FRIDAY	SATURDAY
			4.			1
						RED DEER
2	3 Eagles	4 Eagles	5 Eagles	6 Travel to Kelowna	7	8
Day Off				Practice at Osoyoos		
		5pm Study Hall			@ KELOWNA	@ EVERETT
9	10 Eagles	11	12 Arena	13 Travel to Kamloops	14	15
Day Off		11:00am Veterans Day Ceremony Players and Staff	12:15pm -1:00pm Jon / Players Humanity (Cindric)	No practice		
	5pm Study Hall	KELOWNA			@ KAMLOOPS	TRI CITIES
16	17 Arena 4pm-7pm Red	18 Arena	19 Arena	Practice at EWU	21	22
Day Off	Cross Seminar Ryan Cyr til 11/24	12:15pm -1:00pm Jon / Players Decision Making (Pickering)		and travel to Seattle		
	·	5pm Study Hall	Chapel		@ SEATTLE	@ TRI CITIES
23	24 Arena	25 Arena	26	27 10am-11am Arena	28 Arena	29
	Day Off	12:15pm -1:00pm Jon / Players Resilience (Jon)		THANKSGIVING		
KAMLOOPS		5pm Study Hall	VICTORIA			LETHBRIDGE
30				dellari, incidenta a companyo della companyo della companyo della companyo della companyo della companyo della	A	
@ SEATTLE				_		

DECEMBER 2014

The state of the s

SUNDAY	MONDAY	TUESDAY	WEDNESDAY	THURSDAY	FRIDAY	SATURDAY
	1	2 Arena	3	4	5	6
	Day Off	12:15 Jon/Creed/Chris	8:30am Travel to Everett Stay in Everett	Travel back to Spokane Practice- Arena		
		5pm Study Hall	@ EVERETT		@ KOOTENAY	KOOTENAY
7	8	9 Eagles Practice/Arena	10 Eagles	11	12	13
	Day Off	3:30-4:15 Jon/Time Mgt./Fitzgerald 4:30-5:30 Police Presentation	GU vs. WSU Basketball	10:30-11:30am Practice at EWU Travel to Portland		
SEATTLE		5pm Study Hall	Chapel		@ PORTLAND	P.G.
14	15	16	17	18	19	20
3:30pm Travel to Merrit, BC	Travel to P.G.			Fly Home for Christmas		
		@ P.G.	@ P.G.		 CHRISTMAS BREAI	<
21	22	23	24	25	26 Arena	27
					Fly players back; practice at Arena in the evening	
	,	CHRISTMAS BREA	K	ı		TRI CITIES
28	29 Arena	30 Arena	31	Dec. 31 stay in Everett	Jan. 1 travel to Victoria.	
@ PORTLAND			@ TRI CITIES			

JANUARY 2015

SUNDAY	MONDAY	TUESDAY	WEDNESDAY	THURSDAY	FRIDAY	SATURDAY
		•		Practice in Everett? Travel from Everett to Victoria		3
					@ VICTORIA	@ VICTORIA
4	5 Arena	6 Arena	7	8 Arena	9	10
Travel back from Victoria	12:15 Jon/Chris/Creed					
		Study Hall	PORTLAND	Chapel	PORTLAND	KAMLOOPS
11	12 Arena	13	14	15	16	17
Day off	1:00pm Team Photo	Travel to Seattle	Practice in Seattle	Practice in Seattle Travel to Everett		
A CONTROL OF THE PROPERTY OF T	Study Hall	@ SEATTLE		4 - A - A - A - A - A - A - A - A - A -	@ EVERETT	@ TRI CITIES
18	19	20	21	22	23	24
	No Practice	Eagles	Eagles	Practice at EWU		
Day off	Team Function Shooting Range	3:30 Jon/Courage		Travel to Portland		Military Jerseys
	MLK Jr. Day	Study Hall		TOP PROSPECTS GAME- EAST	@ PORTLAND	TRI CITIES
25	26	27 Arena	28 Eagles	29 Eagles	30	31
	Day off	12:15pm Jon/Robin /Decisions			· ·	Host Family Night
SEATTLE			Chapel	1st Semester Ends	VICTORIA	MEDICINE HAT

FEBRUARY 2015

SUNDAY	MONDAY	TUESDAY	WEDNESDAY	THURSDAY	FRIDAY	SATURDAY
1	2 Arena	3	4	5	6	7
Day Off	12:15 Jon/Chris/Creed		Travel to Medicine Hat	Travel to Moose Jaw		
SUPERBOWL		EVERETT			@ MOOSE JAW	@ REGINA
8	9	10	11	12	13	14
Day Off	-					
		@ SASKATOON	@ PR. ALBERT		@ BRANDON	@ SW. CURRENT
15	16	17 Eagles ?	18 Arena	19 Arena	20	21
Day Off	Day Off	Day Off? Avista Heroes 10:00am-12:00pm	12:15 Jon/Knowledge		Jersey off the Back Auction	
TO THE PROPERTY OF THE PROPERT	PRESIDENT'S DAY		Chapel		CALGARY	KOOTENAY
22	23 Arena	24 Arena	25	26 Arena	27	28
Day Off		12:15 Jon/Fitzgerald/Life Skills				Breast Cancer Awareness Night
			EVERETT		@ TRI CITIES	TRI CITIES

MARCH 2015

The first of the first property of the second of the secon

SUNDAY	MONDAY	TUESDAY	WEDNESDAY		FRIDAY	SATURDAY
1 Day Off	2 Arena 12:15	3	4 Eagles	5	6	7
, -··	Jon/Chris/Creed			Travel to Kamloops		
		VANCOUVER	Chapel		@KAMLOOPS	@KELOWNA
8	9	10	11	Arena Late Practice Youth Hockey	13	14
Day Off		@ VANCOUVER	Day Off	3:30pm	PORTLAND	TRI CITIES
15	16 Day Off	17 Arena 12:15 Jon/Robin/Decision Making	18	19 Arena	20	21
@ PORTLAND		ST. PATRICK'S DAY	PORTLAND	Live of the Control o	SEATTLE	@TRI CITIES
22	23 Day Off	24	25	26	27	28
EVERETT	Day Oil		Chapel			
29	30	31				

EXHIBIT 3



Typical Days for Chiefs Minor Age Players

The Spokane Chiefs minor age players attend Ferris High School (except D. Zwerger who is not in school). Classes at Ferris start at 8:00am and their last class ends at 11:20am.

Practice Days

Players report to the Arena by noon and practice typically starts at 1:00pm. Practice lasts one to one and a half hours. On select days, there is post-practice video which last 30 minutes, maximum. A post practice work-out is then held, again, on select days, for approximately 30 - 45 minutes. The day at the Arena is finished by 3:30pm - 4:00pm.

Typical Practice Day Schedule

12:00pm

Report to the Arena

1:00pm - 2:00 pm (or 2:30pm)

Practice

2:00pm or 2:30pm 2:30pm - 3:15pm

Post practice video (only on select days) Post practice work-out (only on select days)

3:30pm - 4:00pm

Players leave the Arena

Game Days / Weekdays

On weekdays when there is a game, players attend school in the morning as usual and then report to the Arena at noon to for the team meeting and game equipment preparation. The players stay at the Arena for 45 minutes to one hour then leave the Arena to go home to rest and eat their pre-game meal. The players then report back to the Arena for the game at 4:45pm for a 7:00pm game. After the game, the players stretch and shower and leave by 10:00pm.

Typical Game Day/ Weekday Schedule

School

12:00pm

Report to the Arena for team meeting and equipment preparation

12:45pm - 1:00pm

Players leave the Arena

4:45pm

Players report to the Arena for the game

7:00pm

Game

9:30pm

Post game stretch and shower

10:00pm

Leave the Arena

Game Days / Weekends

On weekends, players report to the Arena at 10:00am for optional pregame ice. The optional ice is for approximately for 45 minutes and then the team meeting takes place at 11:30am. At noon, players leave the Arena to rest and eat their pre-game meal and report back to the Arena at 4:45pm for the 7:00pm game. After the game, the players stretch and shower and leave the Arena by 10:00pm.

Typical Game Day / Weekend Schedule

10:00am

Report to the Arena for optional pregame ice

10:30am - 11:15am

Optional pregame ice

11:30am

Team meeting and equipment preparation

12:00pm

Players leave the Arena

4:45pm

Players report to the Arena for the game

Game


7:00pm 9:30pm

Post game stretch and shower

10:00pm

Leave the Arena

EXHIBIT 4



Tues, Oct 29, 2013
"PACK A LUNCH"

Practice Arena:

8:30 - 9:30 am

Bus Spot:

9:00 am

Load Bus:

9:15 am

Depart Arena:

9:30 am

Arrive in Kamloops:

6:00 pm

Unpack Gear:

6:15 pm

Dinner:

6:30 pm (Sorriso)

Arrive Hotel:

7:30 pm

Team Curfew:

10:00 pm

Wed Oct 30, 2013

Game Day:

Vs Kamloops Blazers

Wake up:

8:15 am

Breakfast:

8:30 am

Bus to Arena:

9:00 am

Pre-Game Skate: Bus to Hotel: 10:00 am 11:15 am

Pre-Game Meal:

1:30 pm 4:40 pm

Bus To Arena:

Arrive Arena:

4:45 pm

Game:

7:00 pm

Post-Game Meal:

9:35 pm (Arena)

Thurs, Oct 31, 2013

Wake up:

8:15 am

Breakfast:

8:30 am

Practice:

10-11 am

Lunch:

(Arena)

Pack up:

Arrive Hotel:

4:00 pm

Dinner:

7:00 (Earls)

Lights Out:

10:00 pm

Fri, Nov 1, 2013

Game Day

Vs Vancouver Glants

Wake up:

8:15 am

Breakfast:

8:30 am

Bus to Arena:

9:00 am

Pre-Game Skate:

10:00 am

Bus to Hotel:

11:00 am

Pre-Game Meal:

2:00 pm

Bus to Arena:

5:15 pm

Game:

7:30 pm

Post-Game Meal:

9:45 pm (Arena)

Arrive Spokane:

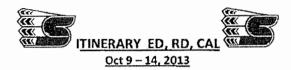
4:00 am (Approx)

HOTELS:

Kamloops: Hotel Five540Forty 540 Victoria, St Kamloops, BC, V2C 2B2 250-372-2281

Vancouver: Holiday Inn Express 2889 E Hastings, St Vancouver, BC, V5K 2A1

604-252-2680



Wednesday, Oct 9, 2013

** PACK A LUNCH**

Arrive at Arena:

7:00 AM

Load Bus:

7:15AM

Depart Arena:

7:30AM

Arrive Fernie Lunch:

12:00 (TBD)

Dinner:

6:00PM (Red Deer Boston Pizza)

Arrive In Edmonton:

9:00 PM

Team Curfew:

10:00 PM

Thursday, Oct 10, 2013

Wake up:

9:15 AM

Breakfast:

9:30 AM (Hotel)

Lunch:

(Meal Money)

Depart Practice Arena:

Practice:

1:30 (Practice Arena Russ Barnes)

Dinner:

4:30 (Spaghetti Factory)

Ollers vs Montreal:

Curfew:

Friday ,Oct 11, 2013

Wake Up:

9:00 AM

Breakfast:

9:15 AM (Hotel)

Bus to Rink:

9:45 AM

Pre- Game Skate:

11:15 AM

Bus to Hotel:

12:45 PM

234

Arrive Calgary:

1:45 PM

Game vs Calgary:

4:00 PM

Post-Game Meal:

6:30 PM (Pizza Bus)

Travel to Spokane:

6:45 PM

Arrive Spokane:

3:00 AM (Approx)

The Sutton Place Hotel 10235 101 St, Edmonton, AB T5J 3E9 780-441-3099

Black Knight Inn 2929-50 Ave Red Deer, AB T4R 1H1 403-343-7669



Tues, Nov 5, 2013

** PACK A LUNCH**

Arrive at Arena:

7:30 am

Load Bus:

7:45 am

Depart Arena:

8:00 am

Lunch

12:00 pm (Fernie \$15)

Arrive In Medicine Hat: 5:00 pm

Hang Gear:

5:15 pm

Check into Hotel:

5:30 pm

Depart for Dinner:

7:00 pm (Boston Pizza)

Team Curfew:

10:00 pm

HOTEL INFO:

Medicine Hat Lodge Resort, Casino & Spa 1051 Ross Glen Drive SE

Medicine Hat, AB T1B 3T8 Direct: (403) 502-8190

Fax: (403) 528-4075 www.medhatlodge.com

Wed , Nov 6, 2013

Wake up:

9:15 am

Breakfast:

9:30 am

Bus to Arena:

10:00 am

Pre-Game skate:

11:00 am

Bus to Hotel:

12:00 pm

Pre-Game Meal:

1:30 pm

Bus to game:

4:45 pm

Game Time:

7:00 pm

Post Game Meal:

9:45pm (Topps Steakhouse)

Lights out:

Thurs , Nov 7, 2013

Wake up:

8:00 am

Breakfast:

8:30 am

Bus to Arena:

9:00 am

Practice:

10:00 am

Lunch:

12:00 pm (hatel)

Leave to Lethbridge:

1:00 pm

Check it to Hotel:

4:00 pm

Dinner:

7:00 pm

Lights Out:

Hotel info:

The Coast Lethbridge Hotel

526 Mayor Magrath Dr South Lethbridge, AB, T11 3M2 403-320-7702

Fri , Nov 8, 2013

Game Day

Wake up:

9:15 am

Breakfast:

9:30 am

Bus to Arena:

10:00 am

Pre-Game Skate:

11:00 am

Bus to Hotel:

12:00 pm

Pre-Game Meal:

1:30 pm

Bus to Game vs Leth

7:00 pm

Post-Game Meal:

9:45 pm (Tony Roma's)

Lights Out:

Sat, Nov 9, 2013

Game Day

Wake Up: Breakfast: 9:30 am 9:45 am

Pre-Game:

1:00 pm

Bus to Arena:

1:30 pm

Pack Up:

Bus to Kootenay:

2:00 pm

Game vs Ice:

7:00 pm

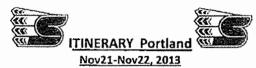
Post-Game Meal:

9:45 pm (Arena)

Bus to Spokane:

10:30

Arrive Approx:



Thurs, Nov 21, 2013

** PACK A LUNCH**

Load Bus:

9:00 am

Depart Arena:

9:30 am

Practice Cheney:

10:30 am

Arrive in Portland:

5:30 pm

Dinner:

6:00 - 6:15 pm

Unpack Gear:

7:15 pm (Approx)

Arrive Hotel:

7:45 pm

Team Curfew:

10:00 pm

Fri, Nov 22, 2013

Game Day Vs Portland

Wake up:

8:15 am

Breakfast:

8:30 am

Bus to Arena:

9:00 am

Pre-Game Skate:

10:00 am

Bus to Hotel:

11:15 am

Pre-game Meal:

1:30 pm

Bus To Arena:

4:40 pm

Game Time:

7:00 pm


Post-Game Meal:

9:30/9:45 pm (Arena)

Arrive Spokane:

4:00am

Crowne Plaza Portland Downtown Convention Center 1141 NE 2nd Ave Portland Oregon, 97232



Tuesday, Dec 31, 2013

Arrive at Arena:

2:00 AM

Load Bus:

2:15 AM

Depart Arena:

2:30 AM

Game vs Everett:

7:05 PM

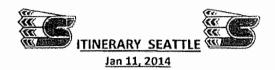
Post-Game Meal;

9:30 PM (-RED ROBIN)

Arrive Spokane:

12:30 AM (approx)





Saturday, Jan 11, 2014

Arrive at Arena:

10:30 AM 10:45 AM

Load Bus: Depart Arena:

11:00 AM

Game vs Seattle:

7:05 PM


Post-Game Meal:

9:30 PM (PIZZA BUS)

Arrive Spokane:

2:30 AM (approx)





Tues Jan, 13, 2014

Arrive at Arena:

8:30 AM

Load Bus:

8:45 AM

Depart Arena:

9:00 AM

Arrive Seattle:

1:20 PM (Check into Hotel)

Pre-Game Meal:

1:30 pm (Hotel)

Leave to Game:

4:45 pm

Game vs Thunderbirds:

7:05 PM

Post-Game Meal:

9:30 PM ()

Lights out:

12:00 AM



NFO:

Courtyard by Marriott Seattle Sea-Tac Area | 16038 West Valley Hwy. | Tukwila, WA 98188 Direct: 425.687.8317 | Main: 425.255.0300 | Fax: 425.204.4975 smoran@csmcorp.net | www.marriott.com/SEAWV



Wed Jan 14, 2014

Wake up:

10:15 AM

Breakfast:

10:30 AM (Hotel)

Bus to Arena:

11:00 AM

Practice:

12:00 AM

Bus to Hotel:

1:30 PM

Lunch:

1:30 PM (Meal Money)

Dinner:

6:00PM (TBD)

Lights Out:

10:00 PM

Thurs Jan, 15 2014

Wake up:

10:00 AM

Check out:

10:15 AM

Breakfast:

10:30 AM

Bus to Arena:

11:15 PM

Practice:

12:15-1:15 PM

Bus to Everett:

2:30PM

Lunch on Bus:

2:30PM (TBD)

Hang Gear:

3:30PM

Check Into Hotel:

1:15PM

Dinner:

6:30PM (Outback)

Lights out:

10:0 OAM

Holiday Jun. Downtown Lycaett 3105 Pine Street Evenett, WA 98201 238 340 700a



Fri Jan, 16 2014 Game vs Silvertips

Wake up:

9:15AM

Breakfast:

9:30 AM (Hotel)

Bus to Arena:

10:15 AM

Pre-Game Skate:

11:15 AM

Bus to Hotel:

12:30 PM

Pre-Game Meal:

1:30 PM (Hotel)

Check out of Hotel:

4:30PM

2-84

Bus to Rink

4:45 PM

Game vs Silvertips:

7:05PM

Post-Game Meal:

9:30PM (Olive Garden To Go)

Check into Hotel:

2:00AM (Approx)

Red Lion Hotels Kennewick | Pasco | Richland 800-Red Lion • redlion.com

Sat, Jan 17, 2014

Chiefs Vs Americans 7:05pm

Wake up:

10:00 AM

Breakfast:

10:15 AM (Hotel)

Bus to Arena:

10:45 AM

Pre-Game Skate:

11:15 AM

Bus to Hotel:

12:30 PM

Pre-Game Meal:

1:30 PM (Hotel)

Check out of Hotel:

4:30/4:45 PM

Bus to Game:

4:45 PM


Game Vs Trl Citles:

7:05 PM

Post-Game Meal:

9:45 PM (Pizza)

285



Thursday feb 6, 2014

** PACK A LUNCH**

Bus Spot:

10:00 AM

Load Bus:

10:15 AM

Depart Arena:

10:30 AM

Practice EWU:

11:00-12:00 Am

Bus to Seattle

Arrive in Seattle:

5:00 PM

Unpack Gear:

5:15PM

Depart for Dinner:

6:00/6:30 PM (BJ'S)

Arrive Hotel:

7:30 PM

Team Curfew:

10:00 PM



HOTEL INFO:

Courtyard by Marriott Seattle Sea-Tac Area | 16038 West Valley Hwy. | Tukwila, WA 98188 Direct: 425.687.8317 | Main: 425.255.0300 | Fax: 425.204.4975 smoran@csmcorp.net | www.marriott.com/SEAWV



Fri , Feb 7, 2014

Chiefs Vs Thunderbirds 7:35pm

Wake up:

9:45 AM

Breakfast:

10:00 AM (Hotel)

Bus to Arena:

10:30 AM

Pre-Game skate:

11:30 AM

Bus to Hotel:

12:30 PM

Pre-Game Meal:

2:00 PM (Hotel)

Check Out Of Hotel:

5:00 PM

Bus to game:

5:10/5:15 PM

Game Vs Seattle:

7:35 PM

Post- Game Meal:

10:00 PM (Olive Garden to Go)

Bus to Tri Cities

Lights out:

12:30 AM

Red Lion Hotels Kennewick | Pasco | Richland 800-Red Lion • redlion.com

Sat, Feb 8, 2014

Chiefs Vs Americans 7:05pm

Wake up:

10:00 AM

Breakfast:

10:15 AM (Hotel)

Bus to Arena:

10:45 AM

Pre-Game Skate:

11:15 AM

Bus to Hotel:

12:30 PM

Pre-Game Meal:

1:30 PM (Hotel)

Check out of Hotel:

4:30/4:45 PM

Bus to Game:

4:45 PM

Game Vs Tri Cities:

7:05 PM

Post-Game Meal:

9:45 PM (Arena)

Bus to Everett

Lights Out:

12:00AM

Holfday Ital* Downtown Uversit 3 105 Pine Street Everent, WA 98201 425 339 2000

Sun, Feb 9, 2014

Chiefs Vs Silvertips 4:05pm

Wake Up:

11:15 AM

Pre-Game meal:

11:30 AM (Hotel)

Check Out:

1:45 AM

Bus to Game:

1:45 AM

Game Vs Everett:

4:05 PM

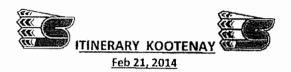
Post- Game Meal:

7:00 PM (Red Robin To Go)

Arrive Spokane:

12:00 am (Approx)





Friday, Feb 21, 2014

Arrive at Arena:

10:30 AM

Load Bus:

10:45 AM

Depart Arena:

11:00 AM

Pre-Game Meal:

1:30 PM (BONNERS FERRY)

Game vs Kootenay:

7:05 PM

Post-Game Meal:

9:45 PM (BOSTON PIZZA TO GO)

Arrive Spokane:

1:30 AM (approx)



Tues, Mar 4, 2014 ** PACK A LUNCH**

Breakfast:

(BURRITO'S ON THE BUS)

Bus Spot:

9:00 AM 9:15 AM

Load Bus: Depart Arena:

9:30 AM

Practice:

2:15-3:15 PM (Sun Bowl Arena Osoyoos)

Arrive in Kelowna:

5:30 PM

Unpack Gear:

5:45 PM

Arrive Hotel:

6:00 PM

Depart for Dinner:

6:15 PM (Old Spaghetti Factory)

Team Curfew:

10:00 PM

Coast Capri Hotel

1171 Harvey Avenue, Kelowna, BC

V1Y 6E8

D: 250.860.6185 x 2240

T: 866.203.1640

F: 250.860.9664

Wed, Mar 5, 2014

Chiefs Vs Rockets

Wake up:

9:15 AM

Breakfast:

9:30 AM (Hotel)

Bus to Arena:

10:15 AM

Pre-Game Skate:

11:15 AM

Bus to Hotel:

12:30 PM

Pre-Game Meal:

1:30 PM (Hotel)

Bus to Game:

4:40 PM

Game Vs Kelowna:

7:05 PM

Post-Game Meal:

9:45 PM (Sturgeon Hall Restaurant)

290

Lights Out:

12:00 AM

Thurs, Mar 6, 2014

Travel Day

Wake up:

8:00 AM

Breakfast:

8:15 AM (Hotel)

Bus to Arena:

8:45 AM

Bus to Prince George:

9:00 AM

Lunch:

12:00 PM (Sub Way Cache Creek)

Drop Gear:

Check into Hotel:

Dinner:

6:30 PM (Fortune Palace Restaurant)

Lights Out:

12:00AM

COAST INN OF THE NORTH

770 Brunswick Street
Prince George BC, V2L 2C2
Ph. 250.563.0121
Fax: 250.563.1948

Fri , Mar 7, 2014

Chiefs Vs Cougars

Wake Up:

9:30 AM

Breakfast:

9:45 AM (Hotel)

Bus to Arena:

10:30 AM

Pre- Game Skate:

11:30 AM

Bus to Hotel:

12:45 PM

Pre-Game Meal:

1:30 (Hotel)

Bus to Game:

4:40 PM

Game Vs PG:

7:00 PM

Post- Game Meal:

9:45 PM (Mr.Mikes)

Lights Out:

12:00 AM

Sat , Mar 8, 2014

Chiefs Vs Cougars

Wake Up:

9:30 AM

Breakfast:

9:45 AM

Bus to Arena:

10:30 AM

Pre- Game Skate:

11:30 AM

Bus to Hotel:

12:45 PM

Pre-Game Meal:

1:30 (Hotel)

Bus to Game:

4:40 PM

Game Vs PG:

7:00 PM

Post-Game Meal:

9:45 PM (Arena)

Lights Out:

12:00 AM

Sun, Mar 9, 2014

Travel Day

Wake Up:

8:00 AM

Breakfast:

8:15 AM

Bus to Arena:

8:45 (Pack Gear)

Bus to Seattle:

9:00 AM

Lunch:

12:00 (Meal Money)

Dinner:

6:30 PM (Bozzini's Chilliwack)

Arrive in Seattle:

Mon, Mar 10, 2014

Wake Up:

9:15 AM

<u>Breakfast:</u>

9:30 AM

Bus to Arena:

10:00 AM

Practice:

11:00 AM

Bus to Hotel:

12:30 AM

Lunch:

(Meal Money)

Dinner:

6:15 PM (BJ"5)

Tues, Mar 11, 2014

Chiefs vs Thunderbirds

Wake up:

9:15 AM

Breakfast:

9:30 AM (Hotel)

Bus to Arena:

10:15 AM

Pre-Game Skate:

11:15 AM

Bus to Hotel:

12:30 PM

Pre-Game Meal:

1:30 PM (Hotel)

Bus to Game:


4:40 PM

Game Vs Seattle:

7:05 PM

Post-Game Meal:

9:45 PM (Olive Garden To Go)



Saturday, Mar, 2014

Arrive at Arena:

2:00 PM

Load Bus:

2:15 PM

Depart Arena:

2:30 PM

Arrive Tri Cities:

4:45 pm

Game vs Americans:

7:05 PM

Post-Game Meal:

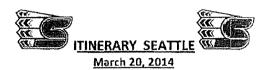
9:30 PM (Pizza)

Arrive Spokane:

12:00 AM (approx)

Holiday Inn* Doymown Everett 2 (18 Pine Sucet Everett, WA 98201 425 239 2000

STAY YOU



Thursday Mar 20, 2014

Arrive at Arena:

10:45 AM

Load Bus:

11:00 AM

Depart Arena:

11:15 AM

Pre-Game Meal:

1:30 pm (Ellensburg Pasta Company)

Arrive Seattle:

4:45 pm

Game vs Seattle:

7:05 PM

Post-Game Meal:

9:30 PM (Pizza)

Arrive Spokane:

3:00 AM (approx)



Mar 20-24 2014

Thursday 20, 2014
** PACK A LUNCH**

Arrive Arena:

8:30 AM

Load Bus:

8:45 AM

Depart Arena For Practice:

9:00 AM

Practice Eagles

10:00-11:30AM

Lunch:

12:00 PM (Spikes)

Depart for Everett

1:00 PM

Dinner

7:00 PM (Outback Steakhouse)

Hang up gear:

Check into Hotel

Team Curfew:

10:00 PM

HOTEL INFO:

Friday, Mar 21, 2014

Wake up:

8:45 AM

Breakfast:

9:00 AM (Hotel)

Bus to Arena:

9:30 AM

Practice in Everett:

10:30 AM

Lunch:

12:30 PM (Vintage Café)

Bus to Ferry:

1:30 PM

Arrive at Ferry Terminal Tsawwassen:

4:00 PM (Money at Terminal)

Ferry:

5:00 PM

Dinner:

7:30 PM (Hotel)

Lights out:

10:00PM

Saturday, Mar 22, 2014

Wake up:

9:15 AM

Breakfast:

9:30 AM (Hotel)

Bus to Arena;

10:00 AM

Pre-Game skate:

11:00-11:30 AM

Bus to Hotel:

12:00 PM

Pre-Game Meal:

1:30 PM (Hotel)

Bus to game:

4:45 PM

Game Time:

7:00 PM

Post- Game Meal:

9:30 PM (Arena)

Lights out:

Midnight

Sunday, Mar 23, 2014

Wake up:

10:45 AM

Breakfast:

11:00 AM

Bus to arena:

2:40PM

Game vs Royals:

5:05 PM

Post-Game Meal:

7:45PM (Arena)

Bus to Hotel:

Monday, Mar 24, 2014

Wake up:

6:45 AM

Bus to Arena:

7:00 AM

Load Bus:

7:15 AM

Depart for Ferry: 7:45 AM

Breakfast Ferry: 8:45 AM

Ferry Sailing: 9:00 AM

Arrive in Tsawwassen: 11:00 AM

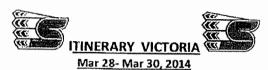
Lunch TBD: Quizinos

Arrive in Spokane: 6:00 PM

HOTEL INFO: The Grand Pacific Hotel

463 Belleville St , Victoria , BC

1-800-663-7550



Friday, Mar 28, 2014 ** PACK A LUNCH**

Arrive at Arena:

8:30 AM

Load Bus:

8:45 AM

Depart Arena:

9:00 AM

Breakfast:

(On Bus)

Arrive at Ferry Terminal: 4:15 pm

Ferry Sailing:

5:00 PM

Hang up Gear:

7:00 PM (approx)

Arrive Hotel:

7:15 PM (approx)

Dinner:

7:30 PM (Hotel)

Team Curfew:

10:00 PM in rooms

HOTEL INFO:

Saturday, Mar 29, 2014

Wake up:

9:00 AM

Breakfast:

9:15 AM (Hotel)

Bus to Rink:

10:15 AM

Pre-Game Skate:

11:15-11:45 AM

Bus To Hotel:

12:15 PM

Pre-Game Meal:

1:30 PM (Hotel)

Bus to game:

4:45 PM

Game Time:

7:05 PM

Post Game Meal:

9:45 PM (Arena)

Lights out:

Midnight

Sunday, Mar30, 2014

Wake up:

7:00 AM

Bus to Arena:

7:15 AM (Load Bus)

Depart for Ferry:

7:45 AM

Ferry Salling:

9:00 AM

Breakfast Ferry:

9:05 AM

Arrive in Tsawwassen:

11:00 AM

Lunch:

(TBD)

Arrive Spokane:

6:00 PM (approx)

Harbour Towers Hotel & Suites D: 250.480.6566 • F: 250.480.6593 Reservations: 1.800.663.5896



Friday, Aug 29, 2014 GAME DAY VS PORTLAND

Arrive at Arena:

6:45AM

Breakfast:

(Breakfast Burrito on Bus)

Load Bus:

7:00AM

Depart Arena:

7:15AM

Lunch Ellensburg:

10:00AM

Arrive at Arena:

1:00 PM

Game vs Portland:

3:00PM

Check into Hotel:

6:00 PM

Post Game Dinner:

6:30PM (Skuttlebutts)

Lights out:

10:00PM

Saturday, Aug 30, 2014 GAME DAY VS EVERETT

Wake up:

9:15 AM

Breakfast:

9:30 AM (Hotel Restaurant)

Equipment Fitting:

10:30Am (Arena)

Pre- Game Meal:

1:30 PM (Hotel)

Walk to Rink:

4:45PM

Game vs Everett

7:00 PM

Post-Game Meal:

(Olive Garden)

Lights out:

12:00 AM

Sunday, Aug 31, 2014 GAME DAY VS SEATTLE

Breakfast:

9:00 AM (Voucher)

Pre- Game Meal:

11:00 AM (Hotel)

Walk to Rink:

12:45PM

Game vs Seattle:


3:00PM

Post-Game Meal:

6:00 pm (Pizza on Bus)

Arrive in Spokane:

11:00 pm (Approx)



Saturday, Sept 6, 2014

Arrive at Arena:

2:00 PM

2:15 PM

Load Bus: Depart Arena:

2:30 PM

Arrive Trl Cities:

4:45 pm

Game vs Americans;

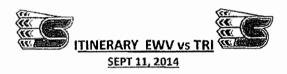
7:05 PM

Post-Game Meal:

9:30 PM (Pizza)

Arrive Spokane:

12:00 AM (approx)



Thursday, Sept 11, 2014

Arrive at Arena:

3:45 PM 4:00 PM

Load Bus: Depart Arena:

4:15 PM

DEPORT ALCHO.

Arrive EWU:

4:45 PM

Game vs Americans:


7:00 PM

Post-Game Meal:

9:30 PM (Bus)

Arrive Spokane:

10:15 AM (approx)



Saturday, Sept 20, 2014 GAME VS TRI CITIES

Arrive at Arena:

2:00 PM

Load Bus:

2:15 PM

Depart Arena:

2:30 PM

Arrive Tri Cities:

4:45 pm

Game vs Americans:

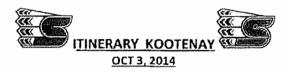
7:05 PM

Post-Game Meal:

9:30 PM (Red Robin to Go)

Arrive Spokane:

12:00 AM (approx)



Friday, Oct 3, 2014

Arrive at Arena:

10:40 AM

Load Bus:

10:55 AM

Depart Arena:

11:10 AM

Pre-Game Meal:

1:20 PM (BONNERS FERRY)

Game vs Kootenay:

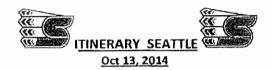
7:05 PM

Post-Game Meal:

9:45 PM (BOSTON PIZZA TO GO)

Arrive Spokane:

1:30 AM (approx)



Mon Oct 13, 2014

Arrive at Arena:

12:00 PM

Practice:

1:00 PM

Load Bus:

2:30PM

Depart Arena:
Dinner:

6:30PM (North Bend)

Unpack Gear:

8:00PM

Check Into Hotel:

9:00PM

Lights Out:

10:00PM

Tuesday Oct 14, 2014 Chiefs Vs Thunderbirds

Wake Up:

9:30AM

Breakfast:

9:45AM

Bus to Arena:

10:30AM

Pre-Game 5kate:

11:30AM

Bus To Hotel:

1:00PM

Pre-Game Meal:

1:30PM (Hotel)

Check Out Of Hotel:

4:30PM

Bus To Game:

4:45PM

Game vs Seattle:

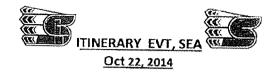
7:05 PM

Post-Game Meal:

9:30 PM (Olive Garden on Bus)

Arrive Spokane:

2:30 AM (approx)



Wed Oct 22, 2014

Arrive at Arena:

8:00 AM

Load Bus:

8:15 AM

Depart Arena:

8:30 AM (Breakfast Burritos)

Arrive Everett:

1:20 PM (Check into Hotel)

Pre-Game Meal:

1:30 pm (Hotel)

Leave to Game:

4:45 pm

Game vs Everett:

7:05 PM

Post-Game Meal:

9:30 PM (Arena)

Lights out:

12:00 AM

Thur Oct 23, 2014

Wake up:

8:30AM

Breakfast:

8:45AM (Hotel)

Bus to Arena:

9:30AM

<u>Practice Everett:</u>

10:30 AM

<u>Lunch</u>:

12:00PM (Vintage Café)

Leave to Seattle:

12:00PM

Check Into Hotel:

1:00PM

Leave for Dinner:

6:30PM (Mama Stortini's)

Leave Back to Hotel:

7:00PM

Meeting:

TBD

<u>Ughts out:</u>

10:00PM

Fri Oct 24, 2014

Wake up:

9:30AM

Breakfast:

9:45AM (Hotel)

Head to Arena:

10:15AM

Pre-game Skate:

11:30AM

Leave Back to Hotel:

12:30PM

Pre-Game Meal:

1:30PM (Hotel)

Check out of Hotel:

5:00PM

Leave to Game:

5:15PM

Game Vs T-Birds:

7:35PM

Post-Game Meal:

9:30PM (Olive Garden to Go)

Arrive in Spokane:

2:30AM (Approx)



Thurs, Nov 6, 2014 ** PACK A LUNCH**

Bus Spot:

10:00 AM

Load Bus: Depart Arena: 10:15 AM 10:30 AM

Practice:

3:15-4:15 PM (Sun Bowl Arena Osoyoos)

Arrive in Kelowna:

6:30 PM

Unpack Gear:

6:45 PM

Arrive Hotel:

7:00 PM

Depart for Dinner:

7:15 PM (Old Spaghetti Factory)

Team Curfew:

10:00 PM

Coast Capri Hotel

1171 Harvey Avenue, Kelowna, BC

V1Y 6E8

D: 250.860.6185 x 2240

T: 866.203.1640

F: 250.860.9664

Fri, Nov 7, 2014

Chiefs Vs Rockets

Wake up:

9:15 AM

Breakfast:

9:30 AM (Hotel)

Bus to Arena:

10:15 AM

Pre-Game Skate:

11:15 AM

Bus to Hotel:

12:30 PM

Pre-Game Meal:

1:30 PM (Hotel)

Check out:

4:30 PM

Bus to Game:

4:40 PM

Game Vs Kelowna:

7:05 PM

Post-Game Meal:

9:45 PM (Spaghetti And Meatballs)

Bus to Everett:

10:00PM

Arrive in Everett:

3:00AM

Sat, Nov 8, 2014

Chiefs vs Silvertips

Wake up:

9:15 AM

Breakfast:

9:30 AM (Hotel)

Bus to Arena:

10:15 AM

Pre-Game Skate:

11:15 AM

Bus to Hotel:

12:30 PM

Pre-Game Meal:

1:30 PM (Hotel)

Check Out:

4:30 PM

Bus to Game:

4:40 PM

Game Vs Everett:

7:05 PM

Post- Game Meal:

9:45 PM (Pizza)

Arrive Spokane:

3:00AM (Approx)

Holiday Iran Downtown Everett 3105 Pine Steet Everett, WA 98201

HERE THE NAME



Thurs Nov 13, 2014

** PACK A LUNCH**

Bus Spot:

9:00 AM

Load Bus: Depart Arena: 9:15 AM 9:30 AM

Arrive in Kamloops:

5:30 PM

Unpack Gear:

5:45 PM

Dinner:

6:00 PM (Sorriso)

Arrive Hotel:

7:00 PM

Team Curfew:

10:00 PM

Fri Nov 14,, 2014

Chiefs Vs Blazers

Wake up:

8:15 AM

Breakfast:

8:30 AM (Hotel)

Bus to Arena:

9:00 AM (Or Walk)

Pre-Game Skate:

10:00 AM

Bus to Hotel:

11:15 AM (Walk Back)

Pre-Game Meal:

1:30 PM (Hotel)

Check out of Hotel:

4:35 PM

Bus to Game:

4:40 PM

Game Vs Kamloops:

7:00 PM

Post-Game Meal:

9:45 PM (On Bus)

Arrive Spokane:

5:30 AM (Appoox)



Thurs Nov 20, 2014 ** PACK A LUNCH**

Bus Spot:

9:15 AM

Load Bus:

9:30 AM

Depart Arena:

9:45 AM

Practice EWU:

11:00 AM-12:00 PM

Bus to Seattle

Arrive in Seattle: Unpack Gear: 5:00 PM 5:15PM

Depart for Dinner:

6:00/6:30 PM (Mama Stortini's)

Arrive Hotel:

7:30 PM

Team Curfew:

10:00 PM



HOTEL INFO:

Courtyard by Marriott Seattle Sea-Tac Area | 16038 West Valley Hwy. | Tukwila, WA 98188 Direct: 425.687.8317 | Main: 425.255.0300 | Fax: 425.204.4975 smoran@csmcorp.net | www.marriott.com/SEAWV



Fri Nov 21, 2014

Chlefs Vs Thunderbirds 7:35pm

Wake up:

9:45 AM

Breakfast:

10:00 AM (Hotel)

Bus to Arena:

10:30 AM

Pre-Game skate:

11:30 AM

Bus to Hotel:

12:30 PM

Pre-Game Meal:

2:00 PM (Hotel)

Check Out Of Hotel:

5:00 PM

Bus to game:

5:10/5:15 PM

Game Vs Seattle:

7:35 PM

Post- Game Meal:

10:00 PM (Mama Stortini's to Go)

Bus to Tri Cities

Red Lion Hotels

Kennewick | Pasco | Richland 800-Red Lion • redlion.com

Sat Nov 22, 2014

Chiefs Vs Americans 7:05pm

Wake up:

10:00 AM

Breakfast:

10:15 AM (Hotel)

Bus to Arena:

10:45 AM

Pre-Game Skate;

11:15 AM

Bus to Hotel:

12:30 PM

Pre-Game Meal:

1:30 PM (Hotel)

Check out of Hotel:

4:30/4:45 PM

Bus to Game:

4:45 PM

Game Vs Tri Cities:

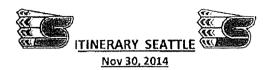
7:05 PM

Post-Game Meal:

9:45 PM (Arena)

Arrive:

12:15 (Approx)



Sunday Nov 30, 2014

Arrive at Arena:

8:15 AM

Load Bus:

8:30 AM

Depart Arena:

8:45 AM

Pre-Game Meal:

11:15 AM (Ellensburg Pasta Company)

Arrive Seattle:

2:45 pm

Game vs Seattle:

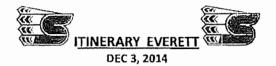
5:05 PM

Post-Game Meal:

7:45 PM (Pizza)

Arrive Spokane:

1:00 AM (approx)



Tuesday Dec 3, 2014 Chiefs Vs Silvertips

Arrive at Arena:

MA 00:8

Load Bus:

8:15 AM

Depart Arena:

8:30 AM

Unpack Gear:

1:00 PM

Check Into Hotel:

1:15 PM

Pre-Game Meal:

1:30 pm (Hotel)

Bus to Arena:

4:45 pm

Game vs Everett:

7:05 PM

Post-Game Meal:

9:30 PM (Arena)

Wednesday Dec 4, 2014

Wake up:

9:00 AM

Check Out:

9:15 AM

Breakfast:

9:25 AM

Pack Gear Arena:

10:00 AM

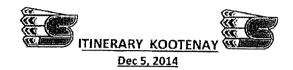
Lunch:

12:15 PM (Sübway)

Travel To Spokane:

Practice:

3:00 PM



Fri Dec 5, 2014

Arrive at Arena:

10:30 AM

Load Bus:

10:45 AM

Depart Arena:

11:00 AM

Pre-Game Meal:

1:30 PM (BONNERS FERRY)

Game vs Kootenay:

7:05 PM

Post-Game Meal:

9:45 PM (BOSTON PIZZA TO GO)

Arrive Spokane:

1:30 AM (approx)

Sun, Dec 14, 2014 ** PACK SNACKS**

Bus Spot:

2:30 PM

Load Bus:

2:45 PM

Depart Arena:

3:00 PM

Dinner:

7:00 PM (Troy's Grill To Go Osoyoos)

Travel to Merritt:

(PACK SNACKS)

Check into hotel:

10:30 PM

RAMADA

3571 Voght St, Merritt, BC V1K 1C5, Canada

+1 250-378-3567

Mon, Dec 15, 2014

Wake up:

MA 00:8

Check out:

8:10 AM

Breakfast:

8:15 AM (Home Resturant)

Practice:

9:30 AM (Merritt Arena)

Travel:

11:00 AM

Lunch:

1:30 PM (Merritt Subway)

Un-Pack Gear:

5:00PM

Dinner:

7:00 PM (Fortune Palace)

Check In:

8:00 PM

Lights Out:

12:00 AM

COAST INN OF THE NORTH

770 Brunswick Street
Prince George BC, V2L 2C2
Ph: 250.563.0121
Fax: 250.563.1948

Tues, Dec 16, 2014

Chiefs Vs Cougars

Wake Up:

9:30 AM

Breakfast:

9:45 AM (Hotel)

Bus to Arena:

10:30 AM

Pre- Game Skate:

11:30 AM

Bus to Hotel:

12:45 PM

Pre-Game Meal:

1:30 (Hotel)

Bus to Game:

4:40 PM

Game Vs PG:

7:00 PM

Post- Game Meal:

9:45 PM (Boston Pizza)

Lights Out:

12:00 AM

Wed, Dec 17, 2014

Chiefs Vs Cougars

Wake Up:

9:30 AM

Breakfast:

9:45 AM

Bus to Arena:

10:30 AM

Pre- Game Skate:

11:30 AM

Bus to Hotel:

12:45 PM

Pre-Game Meal:

1:30 (Hotel)

Bus to Game:

4:40 PM

Game Vs PG:

7:00 PM

Post- Game Meal:

9:45 PM (Arena)

Lights Out:

12:00 AM

Thurs, Dec 18, 2014

Travel Day


PLAYERS TRAVEL HOME FOR CHRISTMAS

Wake up:

4:30 AM

Bus To Airport:

4:45 AM



Dec 27, 2014

Dinner:

9:30PM (Arena)

Load Bus:

10:00 PM

Depart Arena:

10:15 PM

Arrive in Portland:

4:00 AM (Approx)

Dec 28, 2014 Chiefs Vs Winterhawks

Pre-Game Meal:

11:30 PM

Bus To Arena:

2:45 PM

Game Vs Portland:

5:05 PM

Post-Game Meal:

7:35 PM (Arena)

Arrive In Spokane:

1:15AM

Crowne Plaza Portland Downtown Convention Center 1141 NE 2nd Ave Portland Oregon, 97232



Dec 31,2014-Jan 4,2015

Wed, Dec 31, 2014

Arrive at Arena:

2:00 PM

Load Bus:

2:15 PM

Depart Arena:

2:30 PM

Arrive Tri Cities:

4:45 pm

Game vs Americans:

7:05 PM

Post-Game Meal:

9:30 PM (Arena)

Arrive in Everett:

1:30 AM



Thur, Jan 1, 2015

Wake up:

8:45 AM

Breakfast:

9:00 AM (Hotel)

Bus to Arena:

9:30 AM

Practice in Everett:

10:30 AM

Lunch:

12:30 PM (Vintage Café)

Bus to Ferry:

1:30 PM

Arrive at Ferry Terminal Tsawwassen:

4:00 PM (Money at Terminal)

Ferry:

5:00 PM

Dinner:

7:45 PM (Old Spaghetti Factory)

Ughts out:

10:00PM

Fri Jan 2, 2015 Chiefs Vs Royals

Wake up:

9:15 AM

Breakfast:

9:30 AM (Hotel)

Bus to Arena:

10:00 AM

Pre-Game skate:

11:15 AM

Bus to Hotel:

12:30 PM

Pre-Game Meal:

1:30 PM (Hotel)

Bus to game:

4:45 PM

Game Time:

7:00 PM

Post- Game Meal:

9:30 PM (Arena)

Lights out:

Midnight

Sat Jan 3, 2015 Chiefs Vs Royals

Wake up:

8:30 AM

Breakfast:

8:45 AM

Bus to arena:

9:00AM

Pre-Game Skate:

10:15 AM

Bus to Hotel:

11:30AM

Pre-Game Meal:

1:30PM

Post-Game Meal:

9:30PM (Arena)

Bus to Hotel:

10:15 PM

Lights Out:

12:00AM

Sun Jan 4, 2015

Wake up: 6:45 AM

Bus to Arena: 7:00 AM

Load Bus: 7:15 AM

Depart for Ferry: 7:45 AM

Breakfast Ferry: 8:45 AM

Ferry Salling: 9:00 AM

Arrive in Tsawwassen: 11:00 AM


Lunch TBD: 1:00 PM (Subway Bellingham)

Arrive in Spokane: 6:00 PM

HOTEL INFO: The Grand Pacific Hotel

463 Belleville St , Victoria , BC

1-800-663-7550



Thurs Jan 22, 2015

** PACK A LUNCH**

Load Bus:

9:00 am

Depart Arena:

9:30 am

Practice Cheney:

10:30 am

Arrive in Portland:

5:30 pm

Dinner:

6:00 - 6:15 pm

Unpack Gear:

7:15 pm (Approx)

Arrive Hotel:

7:45 pm

Team Curfew:

10:00 pm

Fri Jan 23, 2015 Game Day Vs Portland

Wake up:

8:15 am

Breakfast:

8:30 am

Bus to Arena:

9:00 am

Pre-Game Skate:

10:00 am

Bus to Hotel:

11:15 am

Pre-game Meal:

1:30 pm

Bus To Arena:

4:40 pm

Game Time:

7:00 pm

Post-Game Meal:

9:30/9:45 pm (

Arrive Spokane:

4:00am

Crowne Plaza Portland Downtown Convention Center 1141 NE 2nd Ave Portland Oregon, 97232

Wed, Feb 4, 2015

** PACK A LUNCH**

Arrive at Arena:

8:00 AM

Load Bus: Depart Arena: 8:15 AM 8:45

Lunch

(Fernie \$15)

Arrive in Medicine Hat:

Check into Hotel:

5:00 pm 5:30 pm

Depart for Dinner:

7:00 pm

Team Curfew:

10:00 pm

HOTEL INFO:

Medicine Hat Lodge Resort, Casino & Spa

1051 Ross Glen Drive SE Medicine Hat, AB T1B 3T8 Direct: (403) 502-8190

Fax: (403) 528-4075 www.medhatlodge.com

Thur, FEB 5, 2015

Wake up:

10:15 am

Breakfast:

10:30 am

Depart to Moose Jaw:

11:00 am

Check into Hotel:

3:30 PM

Practice:

5:15-6

Bus to Hotel:

Dinner:

7:15 (TBD)

Lights out:

10:00

Heritage Hotel

1590 Main St N Moose Jaw SK 56J 1L3

Fri ,Feb 6 , 2015 Game Day vs Moose jaw

Wake up:

7:30 am

Breakfast:

7:45 am

Bus to Arena:

8:00 am

Pre- game Skate:

9-9:45am

Bus back to hotel:

10:45 pm

Pre-Game Meal:

1:30 pm (Hotel)

Bus to Game:

4:30 pm

Game vs Moose Jaw:

7:00 pm

Post-Game Meal:

(TBD)

Bus to Regina:

HOTEL

Check into Hotel:

Travel Lodge Regina

Sat, Feb 7, 2015 Game Day vs Regina

Wake up:

9:15 am

Breakfast:

9:30 am

Bus to Arena:

10:00 am

Pre-Game Skate:

11:00 am

Bus to Hotel:

12:15 pm

Pre-Game Meal:

1:30 pm

Bus to Game vs Regina

7:00 pm

Post-Game Meal:

9:45 pm

Lights Out:

Sun, Feb 8, 2015

Day Off

Wake Up:

9:30 am

Breakfast:

10:00 am

Team Building:

(RCMP) Training Facility)

Bus to Saskatoon:

Check into Hotel:

Saskatoon:

(Waiting to Here back on Pricing) HOTEL

Mon, Feb 9, 2015:

Wake Up:

Breakfast:

9:45 am 10:00 am

Bus to Rink:

10:45 am

Practice:

?

Bus Back to Hotel:

Lunch:

(Meal Money?)

Dinner:

6:00 pm

Lights out:

10:00 pm

Tues, Feb 10, 2015: Game Day vs Saskatoon

Wake Up;

9:15 am

Breakfast: **Bus to Rink:** 9:30 am 10:00 am

Pre-Game Skate:

11:00 am

Bus to Hotel:

12:15 pm

Pre-Game Meal:

1:30 pm

Bus to Game:

4:30 pm

Post Game Meal:

Bus to Hotel:

Lights Out:

Wed, Feb 11, 2015: Game Day vs Prince Albert

Wake up:

9:15 am

Breakfast:

9:30 am

Bus to Rink:

10:00 am

Bus to Hotel:

Pre-Game Meal:

1:30 pm

Bus to Prince Albert:

3:15 pm

Arrive in PA:

4:45 pm

Game vs PA:

7:00 pm

Post-Game Meal:

,

Bus to Saskatoon:

Lights out:

Thurs, Feb 12, 2015

Wake up:

9:45 am

Breakfast:

10:00 am

Check out:

10:45 am

Bus to Brandon:

11:00 am

Lunch:

Check into Hotel:

6:00 pm

Dinner:

6:30 pm

Lights out:

10:00 pm

Fri, Feb 13, 2015 Game Day vs Brandon

Wake up:

9:15am

Breakfast:

9:30 am

Pre-Game Skate:

11:00 am

Pre-Game Meal:

1:30 pm

Game vs Brandon:

7:00pm

Post- Game Meal: Bus To Swift Current: Check into Hotel: Lights out:

Sat, Feb 14, 2015 Game Day vs Swift Current

Wake Up:

9:30 am

Breakfast:

10:00 am

Bus to Rink:

10:45 am

Pre- Game Skate:

?

Bus to Hotel:

12:15 pm

Pre-Game Meal:

1:30 pm

Bus to Rink:

4:45 pm

Game vs Swift Current:

7:00pm


Post- Game Meal:

_

Bus Back to Spokane:

Arrive Spokane:

8:00 am



Fri Feb 27, 2014

Arrive at Arena:

2:00 PM

Load Bus:

2:15 PM

Depart Arena:

2:30 PM

Arrive Tri Cities:

4:45 pm

Game vs Americans:

7:05 PM

Post-Game Meal:

9:30 PM (Pizza)

Arrive Spokane:

12:00 AM (approx)

EXHIBIT 5



2013 - 2014 Spokane Chiefs Protected Employee List

LAST NAME	FIRST NAME	POSITION
Apple	Luke	Account Executive
Aubin	Gary	Scout
Baird	Chris	Video Coordinator
Bartman	Terry	Scout
Boyle	Mike	Radio Broadcaster
Burt	Scott	Assistant Coach
Cobb	Brian	Public Relations Director
Cyr	Ryan	Goaltending Coach
Daniels	Todd	Athletic Therapist / Trainer
Delahey	Dave	Scout
Hall	Kelly	Scout
Hopkins	Nate	Account Executive
Jones	Daniel	Account Executive
Jones	Mandy	Dir. of Promotions
Kingston	Leanne	Ticket Counter / Souvenir Manager
Kirkup	Mitchell	Scout
Lindblade	Tim	Equipment Manager
Miles	Mark	VP Sales
Miller	Thomas	Scout
Morton	Ryan	Account Executive
Moulton	Chris	Head Scout
Nachbaur	Don	Head Coach
Nelson	Brenda	Executive Assistant
O'Connar	Tim	Scout
Pacholok	Darcy	Scout
Pier	Dave	VP Marketing
Price	Alli	Promotions Coordinator
Rogers	Rob	Scout
Sawyer	Kevin	Assistant Coach
Shaw	Dawnelle	Accounting
Sloan	Greg	VP of Finance
Speltz	Tim	General Manager
Stewart	Jay	Director of Sponsorships
Viste	Dean	Scout
Zaharia	Bill	Scout

EXHIBIT 6



2014 - 2015 Spokane Chiefs Protected Employee List

LAST NAME	FIRST NAME	POSITION
Aubin	Gary	Scout
Baird	Chris	Video Coordinator
Bartman	Terry	Scout
Bonora	Byron	Scout
Boyle	Mike	Radio Broadcaster
Burt	Scott	Assistant Coach
Cobb	Brian	Public Relations Director
Cyr	Ryan	Goaltending Coach
Daniels	Todd	Athletic Therapist / Trainer
Delahey	Dave	Scout
Fox	Nicole	Account Executive
Hall	Kelly	Scout
Holbert	Heidi	Team Store Mgr. / Section Leader Coordinator
Hopkins	Nate	Account Executive
Jones	Daniel	Account Executive
Jones	Mandy	Dir. of Promotions
Joseph	Bri	Account Executive
Kingston	Leanne	Ticket Counter / Souvenir Manager
Kirkup	Mitchell	Scout
Lindblade	Tim	Equipment Manager
Metcalf	Steve	Scout
Miles	Mark	VP Sales
Miller	Thomas	Scout
Moulton	Chris	Head Scout
Nachbaur	Don	Head Coach
Nelson	Brenda	Executive Assistant
O'Connor	Tim	Scout
Pacholok	Darcy	Scout
Pier	Dave	VP Marketing
Rogers	Rob	Scout
Sawyer	Kevin	Assistant Coach
Shaw	Dawnelle	Accounting
Sloan	Greg	VP of Finance
Speltz	Tim	General Manager
Stewart	Jay	Director of Sponsorships
Viste	Dean	Scout

EXHIBIT 7

Tim Speltz

From:

Tim Speltz

Sent:

Wednesday, October 01, 2014 9:55 AM

To:

Richard Doerksen

Cc:

Ron Robison; Brenda Nelson; Don Nachbaur; Greg Sloan; Mark Miles; Scott Burt

Subject:

Spokane Chiefs Car Allowance 2014-2015

Rick,

As per previous seasons, the Spokane Chiefs will pay our players a gas allowance for travel to and from Eagles Ice Arena.

Eagles is our alternate off site practice facility which is a ten mile round trip from the Spokane Arena.

Our players are expected to car pool (ten cars traveling to Eagles) and we will reimburse the player pool \$40 for each practice at Eagles.

The breakdown is \$.40 per mile for travel.

The exception is September when we have more players, so more vehicles. We will pay for twelve vehicles instead of ten thus paying \$48 for each September practice.

In September we practiced at Eagles 13 times so we will pay \$624 (13 x \$48) to the player pool.

We will also reimburse our players with vehicles who need to drive the younger players to school based on the same formula.

Thank you.

Tim Speltz General Manager Spokane Chiefs 509-340-8383 office 509-990-1488 cell

EXHIBIT 8

2013 NATIONAL COLLEGE FOOTBALL ATTENDANCE

(For All NCAA Men's Varsity Teams)

	Total Teams	Games or Sessions	2013 Attendance	Average	Change In Total	Change In Avg.
Home Attendance, Division I-FBS	123	782	35,340,049	45,192	1,028,023	222
FBS Neutral-Site Attendance		18	1,080,452	60,025	-90,366	4,272
FBS Bowl Game Attendance		35	1,714,617	48,989	-8,216	-235
NCAA DIVISION I-FBS TOTALS	123	*835	*38,135,118	45,671	964,883	230
Home Attendance, Division I-FCS	124	709	5,751,672	8,112	220,491	-463
FCS Neutral-Site Attendance		16	467,266	29,204	52,586	-416
FCS Championship Game		1	19,802	19,802	-1,609	-1,609
NCAA DIVISION I-FCS TOTALS	*124	*726	6,238,740	8,593	271,468	-448
NCAA DIVISION I TOTALS	247	1,561	44,373,858	28,427	1,236,351	-760
Home Attendance, NCAA Division II	162	858	2,814,697	3,281	-38,191	-157
Division II Neutral-Site Attendance		19	164,370	8,651	18,488	2,308
Division II Championship Game		I	6,543	6,543	-984	-984
NCAA DIVISION II TOTALS	*162	*878	2,985,610	3,400	-20,687	-120
Home Attendance, NCAA Division III	242	1,224	2,454,231	2,005	105,029	57
Division III Neutral-Site Attendance		3	5,708	1,903	-829	-276
Division III Championship Game		1	5,371	5,371	-656	-656
NCAA DIVISION III TOTALS	*242	*1,228	*2,465,231	2,008	103,544	56
Home Attendance, Reclassifying Teams	6	34	466,576	13,723	13,520	-3,057
NATIONAL TOTALS FOR 2013	*657	*3,701	*50,291,275	13,589	1,332,728	-129

^{*} Record.

CHAMPIONSHIP TOURNAMENTS: The total attendance for the Division I FCS Tournament was 184,279 for an 8,012 average over 23 games, the Division II Tournament was 76,871 for a 3,342 average over 23 games and the Division III Tournament was 64,781 for a 2,090 average over 31 games.

2013 NCAA DIVISION I FBS ATTENDANCE TEAM LEADERS

Rank	School	\mathbf{G}	Attendance	Average	Rank	School	\mathbf{G}	Attendance	Average
1.	Michigan	7	781,144	111.592	16.	Notre Dame	6	484.770	80,795
2.	Ohio St.	7	734.528	104,933	17.	Wisconsin	7	552,378	78.911
3.	Alabama	7	710,538	101.505	18.	Florida St.	7	527,947	75,421
4.	Texas	6	593.857	98.976	19.	Southern California	7	511,885	73,126
5.	Penn St.	7	676,112	96.587	20.	Michigan St.	7	506.294	72,328
6.	Tennessee	7	669,087	95,584	21.	UCLA	6	421,711	70.285
7.	Georgia	6	556,476	92.746	22.	Washington	7	481.384	68,769
8.	LSU	7	639,927	91.418	23.	lowa	7	469,872	67,125
9.	Nebraska	8	727,466	90,933	24.	Virginia Tech	6	383.993	63,999
10.	Florida	6	524,638	87,440	25.	Missouri	7	444,532	63,505
11.	Texas A&M	8	697,003	87.125	26.	Arizona St.	8	501.509	62,689
12.	Auburn	8	685,252	85,657	27.	Arkansas	7	431,174	61.596
13.	Oklahoma	6	508,334	84,722	28.	BYU	6	367,349	61,225
14.	South Carolina	7	576,805	82,401	29.	Kentucky	7	416,303	59.472
15.	Clemson	7	574,333	82,048	30.	Ole Miss	7	415,750	59,393

2013 NCAA DIVISION I FCS ATTENDANCE TEAM LEADERS

Rank	School	G	Attendance	Average	Rank	School	\mathbf{G}	Attendance	Average
١.	Appalachian St.	6	149,366	24,894	16.	Youngstown St.	7	94,539	13.506
2.	Montana	7	170,660	24.380	17.	Citadel	6	78.932	13,155
3.	James Madison	7	147,076	21,011	18.	UNI	6	75,431	12,572
4.	Southern U.	5	100,536	20,107	19.	McNeese St.	7	84.506	12,072
5.	Yale.	5	99,045	19,809	20.	Harvard	5	60,334	12,067
6.	Montana St.	6	118,222	19.704	21.	Penn	5	59.680	11,936
7.	North Dakota St.	9	167,600	18,622	22.	South Carolina St.	6	71,279	11,880
8.	Delaware	7	126.754	18,108	23.	Tennessee St.	5	57.309	11,462
9.	Jackson St.	4	69,143	17.286	24.	Florida A&M	5	55.848	11,170
10.	Jacksonville St.	7	110,695	15.814	25.	South Dakota St.	6	64,162	10,694
11.	Charlotte	6	93,244	15,541	26.	Illinois St.	5	50,694	10,139
12.	Liberty	7	105.215	15,031	27.	Chattanooga	6	59.534	9,922
13.	Ga. Southern	6	88,968	14,828	28.	William & Mary	6	58,346	9,724
14.	Alabama St.	6	86,321	14,387	29.	Alabama A&M	5	48,555	9,711
15.	N.C. A&T	6	81,443	13.574	30.	Stephen F. Austin	5	48,418	9.684

2013 DIVISION I FOOTBALL ALL GAMES ATTENDANCE (HOME, ROAD, NEUTRAL)

Rank	School	G	Attendance	Rank	School	G	Attendance
1.	Auburn	14	1,204,185	16.	Oklahoma	13	955,045
2.	Ohio St.	14	1,191,436	17.	Wisconsin	13	951.252
3.	Michigan	13	1.174,360	18.	Notre Dame	13	935,797
4.	Alabama	13	1.156,256	19.	Clemson	13	932,224
5,	Nebraska	13	1,096,097	20.	Missouri	14	888.089
6.	LSU	13	1.084.293	21.	Southern Californ	nia 14	869,486
7.	Georgia	13	1,071,401	22.	Iowa	13	866,912
8.	Texas A&M	13	1.058,585	23.	UCLA	13	854,564
9.	Tennessee	12	1,039,732	24.	Ole Miss	13	853,137
10.	Texas	13	1.026,744	25.	Arkansas	12	825,519
11.	Penn St.	12	1,011,515	26.	Arizona St.	14	807.754
12.	South Carolina	13	1,002,947	27.	Mississippi St.	13	785,218
13.	Florida St.	14	1.001,074	28.	Washington	13	785,198
14.	Michigan St.	14	994,069	29.	Stanford	14	783,026
15.	Florida	12	992,332	30.	Oklahoma St.	13	779,950

2013 DIVISION I FBS LARGEST AVERAGE ATTENDANCE INCREASE FROM PREVIOUS YEAR

			2013	2012	Change				2013	2012	Change
Rank	School	G	Avg.	Avg.	in Avg.	Rank	School	G	Avg.	Avg.	in Avg.
١.	Washington	7	68,769	58,617	10,153	16.	Georgia Tech	7	49.077	43.955	5.123
2.	Kentucky	7	59,472	49.691	9,781	17.	Baylor	7	45.948	41,194	4,754
3.	Buffalo	6	22.736	13.242	9.495	18.	Memphis	7	28.537	24.371	4,166
4.	Akron	6	17,850	9.275	8,575	19.	Northwestern	7	39,307	35,697	3,610
5,	Pittsburgh	7	49,741	41,494	8,247	20.	Navy	5	35,588	32.363	3,225
6.	UCF	6	42,084	34,608	7,477	21.	Utah St.	6	23,263	20.054	3.209
7.	Stanford	7	50.726	43.343	7.383	22.	LaLufayette	5	25.976	22.865	3.111
8.	Miami (FL)	7	53.837	47,719	6,118	23.	Auburn	8	85,657	82,646	3,011
9.	Fresno St.	7	36.917	30.915	6,002	24.	Louisville	7	52.914	49,991	2,923
10.	Arizona St.	8	62,689	56,835	5,854	25.	Western Mich.	5	17,347	14.579	2,767
11.	Tennessee	7	95.584	89,965	5,619	26.	Cincinnati	6	31.771	29.138	2,633
12.	San Jose St.	6	16.362	10,789	5,574	27.	Kansas St.	8	52,887	50,278	2,609
13.	Nebraska	8	90.933	85,517	5,417	28.	Oklahoma St.	6	59,126	56.557	2,569
14.	Purdue	7	48,953	43,588	5,365	29.	South Carolina	7	82.401	100.08	2,400
15.	Maryland	7	41,278	36.023	5.256	30.	San Diego St.	6	33,224	30.879	2.345

2013 NCAA DIVISION II FOOTBALL ATTENDANCE TEAM LEADERS

Rank	School	G	Attendance	Average	Rank	School	\mathbf{G}	Attendance	Average
1.	Tuskegee	3	44,861	14.954	17.	Northwest Mo. St.	9	54.735	6.082
2.	Grand Valley St.	9	91.045	10.116	18.	Benedict	3	18.243	6.081
3.	Pittsburg St.	5	50,152	10.030	19.	Emporia St.	5	30.045	6.009
4.	North Ala.	6	59.450	9.908	20.	Shippensburg	5	29.496	5.899
5.	Morchouse	3	29,193	9,731	21,	Winston-Salem	6	35.329	5,888
6.	Tex. A&M-Kingsvil	lle5	48,069	9,614	22.	Angelo St.	5	28.637	5,727
7.	Central Mo.	5	45,284	9,057	23.	Delta St.	4	21,471	5.368
8.	West Tex. A&M	5	43,834	8,767	24.	Mo. Western St.	6	31,376	5.229
9.	Fort Valley St.	3	24,732	8,244	25.	Tarleton St.	4	20,802	5,201
10.	Miles	3	22,123	7,374	26.	Shepherd	7	34.919	4.988
11.	Albany St. (GA)	4	29,371	7,343	2 7 .	Fayetteville St.	5	24.818	4.964
12.	Midwestern St.	5	36,311	7,262	28.	Shaw	4	19.673	4.918
13.	Kentucky St.	5	35,654	7,131	29.	Mo. Southern St.	5	24,355	4.871
14.	Saginaw Valley	5	35,135	7.027	30.	Washburn	6	28,795	4,799
15.	Slippery Rock	5	34,411	6,882	31.	Elizabeth City St.	5	23.993	4,799
16.	Colorado StPueblo	6	38,402	6,400	32.	Lenoir-Rhyne	9	42.688	4.743

2013 NCAA DIVISION III FOOTBALL ATTENDANCE TEAM LEADERS

Rank	School	G	Attendance	Average	Rank	School	G	Attendance	Average
1.	Saint John's (MN)	5	36,822	7,364	16.	Wesleyan (CT)	4	14,898	3.725
2.	Geneva	5	26,788	5,358	17.	Coc	5	18.568	3.714
3.	WisWhitewater	9	45,571	5.063	18.	Hampden-Sydney	6	22.068	3.678
4.	Bethel (MN)	8	38.054	4.757	19.	Louisiana Col.	5	18.327	3.665
5.	Chris. Newport	5	23.399	4.680	20.	WisPlatteville	5	17.525	3.505
6.	Baldwin Wallace	5	22,870	4,574	21.	Franklin	6	20,925	3,488
7.	Emory & Henry	5	22,737	4,547	22.	Sewance	5	17.140	3,428
8.	Concordia-M'head	5	22,135	4,427	23.	Mount Union	10	33,893	3.389
9.	Wabash	6	25,913	4,319	24.	Grove City	5	16,800	3,360
10.	McDaniel	6	25,182	4.197	25.	Wheaton (IL)	5	16.456	3,291
11.	Mary Hardin-Baylor	10	41,563	4.156	26.	Southwestern (TX)	5	16.445	3.289
12.	Mississippi Col.	6	24.166	4,028	27.	Ithaca	6	19.660	3.277
13.	St. Thomas (MN)	5	19.825	3.965	28.	Dubuque	- 5	16.255	3.251
14.	Trinity (CT)	4	15,584	3,896	29.	Rowan	6	19.355	3.226
15.	Trine	5	19,442	3.888	30.	Berry	4	12.889	3.222

2013 NCAA DIVISION I FBS CONFERENCE ATTENDANCE

		Total		2013		Change
Rank	Division I FBS	Teams	Games	Attendance	Average	In Avg.
1.	Southeastern #	14	100	**7,567,406	75,674	136
2.	Big Ten	12	87	*6.127.526	70,431	391
3.	Big 12	10	66	3,887,362	58,899	-105
4.	Pac-12	12	80	*4,289,553	53,619	-59
5.	Atlantic Coast #	14	97	*4,848.265	49,982	72
6.	American #	10	65	2,191,285	33,712	
7.	Mountain West#	12	75	1.955,995	26.080	192
8.	Conference USA #	13	73	1.570,248	21,510	-4,128
9.	Sun Belt #	7	38	754,659	19,859	93
10.	Mid-American #	13	74	1,238,660	16,739	1,213
	Independents #	6	34	1,385,905	40,762	-10.862

^{**}All conferences record. *Conference record. # Different alignment than in prior year.

2013 NCAA DIVISION I FCS CONFERENCE ATTENDANCE

		Total		2013		Change
Rank	Division I FCS	Teams	Games	Attendance	Average	In Avg.
1.	Southwestern Athletic	10	55	682,841	12,415	-682
2.	Southern	9	51	592,778	11,623	-1,179
3.	Missouri Valley Football	10	62	*664,775	10,722	-342
4.	Colonial	11	64	665,260	10,395	-1,760
5.	lvy	8	41	384,652	9,382	917
6.	Big Sky	13	81	*724,864	8,949	-903
7.	Mid-Eastern Athletic	11	59	498,811	8,454	-808
8.	Southland	8	52	435.510	8.375	-533
9.	Ohio Valley	9	51	422,374	8,282	-393
10.	Big South #	6	37	262,929	7,106	330
11.	Patriot League	7	40	226,602	5,665	242
12.	Pioneer FB League #	12	71	*291,930	4,112	1,050
13.	Northeast #	7	40	90,539	2.263	-352
	Independent #	3	14	119,454	8,532	

^{*}Conference record. # Different alignment than in prior year.

2013 NCAA DIVISION II FOOTBALL CONFERENCE ATTENDANCE

		Total		2013		Change
Rank	Division II	Teams	Games	Attendance	Average	In Avg.
1.	Lone Star #	7	34	224,378	6,599	523
2.	Gulf South #	6	34	183,549	5,399	369
3.	Southern Intercollegiate #	# 11	50	265,408	5,308	-2.121
4.	Mid-America #	14	80	376,806	4,710	-57
5.	Great American	9	49	182,809	3,731	-110
6.	Central Intercollegiate	12	57	194,062	3,405	-95
7.	Great Lakes Intercol. #	15	82	261,520	3.189	64
8.	South Atlantic	8	47	148,558	3,161	193
9.	Pennsylvania #	16	89	260,009	2,921	-90

		Total		2013		Change
Rank	Division II	Teams	Games	Attendance	Average	In Avg.
10.	Great Northwest	5	26	71,783	2,761	-17
11.	Northern Sun	16	90	208,200	2,313	-248
12.	Rocky Mountain #	10	52	117,301	2,256	-487
13.	Great Lakes Valley #	8	47	91,786	1,953	-192
14.	Mountain East #	10	52	100,149	1,926	
15.	Northeast-10 #	10	53	98,214	1,853	-79
	Independents #	5	25	70,444	2.818	562

[#] Different alignment than in prior year.

2013 NCAA DIVISION III FOOTBALL CONFERENCE ATTENDANCE

		Cotal		2013		Change
Rank	Division III 7	eams	Games	Attendance	Average	In Avg.
1.	Minnesota Intercollegiate	9	48	160,482	3,343	-29
2.	American Southwest #	7	39	125,180	3,210	704
3.	Wisconsin Intercollegiate	8	44	129,922	2,953	10
4.	Old Dominion Athletic	8	41	106,308	2,593	-373
5.	lowa Intercollegiate	8	40	99,535	2,488	211
6.	Ohio Athletic	10	56	130,382	2,328	-88
7.	Southern Collegiate Athl.	† 4	18	41,188	2,288	561
8.	Centennial	10	52	114,634	2,205	130
9.	North Coast	10	52	114,524	2,202	107
10.	Presidents' Athletic	9	43	94,586	2,200	194
11.	Illinois & Wisconsin	8	43	93,512	2,175	-117
12.	Southern Athletic #	7	34	72,784	2,141	
13.	Empire 8 #	8	44	93,600	2,127	211
14.	New England Small Col.	10	40	83,897	2,097	77
15.	Northwest	7	36	75,189	2,089	50
16.	Michigan Intercollegiate	7	35	72,090	2,060	-233
17.	Middle Atlantic	10	55	112,423	2,044	42
18.	Heartland Coll.	9	47	95,034	2,022	82
19.	USA South #	9	44	88,737	2,017	-11
20.	New Jersey Athletic #	8	41	74,645	1,821	-5
21.	Southern California Interco	ol. 8	36	61,224	1,701	119
22.	Liberty League	8	40	64,958	1.624	193
23.	University Athletic	4	17	27,499	1,618	-281
24.	New England Football #	8	40	60,554	1,514	25
25.	Eastern Collegiate FB	8	39	58,301	1,495	-41
26.	MASCAC #	9	43	56,725	1,319	
27.	Midwest	11	54	64,410	1,193	-3
28.	Upper Midwest	9	45	35,760	7 95	135
29.	Northern Athletics #	7	35	27,390	783	-153
	Independents #	4	23	18,679	812	-342

[#] Different alignment than in prior year.

2013 NCAA DIVISION I FBS TEAM-BY-TEAM ATTENDANCE

School	C	Attendance	Average	School	G	Attendance	Average
Air Force	7	228,562	32,652	Miami (OH)	5		15,935
Akron	6	107,101	17,850	Michigan	7		111,592
Alabama	7	710,538	101,505	Michigan St.	7		72,328
Arizona	6	285,713	47,619	Middle Tenn.	6		18,715
Arizona St.	8	501,509	62,689	Minnesota	7	1.0	47,797
Arkansas	7	431,174	61.596	Mississippi St.	7		55,695
Arkansas St.	6	149,477	24,913	Missouri	7		63,505
Army	5	169,781	33,956	Navy	5		35,588
Auburn	8	685,252	85,657	Nebraska	8		90,933
Ball St.	6	90,784	15.131	Nevada	6		24,939
Baylor	7	321,639	45,948	New Mexico	6		23,537
Boise St.	6	206,198	34,366	New Mexico St.	7		16,050
Boston College	6	198,035	33,006	North Carolina	7		51,500
Bowling Green	6	91,548	15,258	North Carolina St		,	53,178
Buffalo	6	136,418	22,736	North Texas	6		21,030
BYU	6	367,349	61,225	Northern III.	5		20,669
California	7	345,303	49,329	Northwestern	7		39,307
Central Mich.	5	66,119	13,224	Notre Dame	ŧ	,	80,795
Cincinnati	6	190,624	31,771	Ohio	7	*	20,672
Clemson	7	574,333	82,048	Ohio St.	7		104,933
Colorado	6	230,778	38,463	Oklahoma	6		84,722
Colorado St.	6	111,598	18,600	Oklahoma St.	6		59,126
Duke	7	182,431	26,062	Ole Miss	-		59,393
East Carolina	6	263,910	43,985	Oregon	7		57,660
Eastern Mich.	5	20,255	4,051	Oregon St.	6		42,964
FIU	6	92,717	15,453	Penn St.	7		96.587
Fla. Atlantic	5	72,758	14,552	Pittsburgh	7		49,741
Florida	6	524,638	87,440	Purdue	-		48,953
Florida St.	7	527,947	75,421	Rice	6		18,785
Fresno St.	7	258,417	36,917	Rutgers	7		46,549
Georgia	6	556,476	92,746	San Diego St.	6	199,344	33,224
Georgia Tech	7	343,542	49,077	San Jose St.	6		16,362
Hawaii	6	185,931	30,989	SMU	ϵ	112,347	18,725
Houston	6	145,537	24.256	South Ala.	6	95,555	15,926
Idaho	5	73,718	14,744	South Carolina	7	576,805	82,401
Illinois	7	306,506	43,787	South Fla.	7	242,911	34,702
Indiana	8	354,823	44,353	Southern Californ	ia 7	511,885	73,126
lowa	7	469,872	67,125	Southern Miss.	5	113,759	22,752
Iowa St.	6	332,165	55,361	Stanford	7	355,081	50,726
Kansas	7	265,187	37,884	Syracuse	6	229,661	38,277
Kansas St.	8	423,095	52,887	TCU	6		43,598
Kent St.	5	85,091	17,018	Temple	ϵ	134,836	22,473
Kentucky	7	416,303	59,472	Tennessee	7	669,087	95,584
LaLafayette	5	129,878	25,976	Texas	6	593,857	98,976
LaMonroe	5	85,177	17,035	Texas A&M	8	697,003	87,125
Louisiana Tech	5	93,332	18,666	Texas St.	6		18,062
Louisville	7	370,396	52,914	Texas Tech	ť	347,597	57,933
LSU	7	639,927	91,418	Toledo	ϵ		18,467
Marshall	6	150,138	25,023	Troy	5	94,529	18,906
Maryland	7	288,946	41,278	Tulane	ϵ	118,482	19,747
Massachusetts	6	94,981	15,830	Tulsa	6		19,893
Memphis	7	199,760	28,537	UAB	5	52,739	10,548
Miami (FL)	7	376,857	53,837	UCF	6	252,505	42,084

School	\mathbf{G}	Attendance	Average	School	G	Attendance	Average
UCLA	6	421,711	70,285	Wake Forest	6	170,484	28,414
UConn	7	216,523	30,932	Washington	7	481,384	68,769
UNLV	7	120,486	17,212	Washington St.	6	178,427	29,738
Utah	7	316,361	45,194	West Virginia	6	317,459	52,910
Utah St.	6	139,576	23,263	Western Ky.	5	91,672	18,334
UTEP	5	141,877	28,375	Western Mich.	5	86,733	17,347
Vanderbilt	7	249,728	35,675	Wisconsin	7	552,378	78,911
Virginia	8	370,234	46,279	Wyoming	6	116,854	19,476
Virginia Tech	6	383 993	63.999				

2013 NCAA DIVISION I FCS TEAM-BY-TEAM ATTENDANCE

School	\mathbf{G}	Attendance	Average	School	G	Attendance	Average
Alabama A&M	5	48,555	9,711	Hampton	5	20,064	4,013
Alabama St.	6	86,321	14,387	Harvard	5	60,334	12,067
Albany (NY)	5	34,368	6,874	Holy Cross	6	41,324	6,887
Alcom	5	20,649	4,130	Houston Baptist	4	11,944	2,986
Appalachian St.	6	149,366	24,894	Howard	4	15,234	3,809
ArkPine Bluff	5	33,264	6,653	Idaho St.	6	32,199	5,367
Austin Peay	4	19,792	4,948	Illinois St.	5	50,694	10,139
Bethune-Cookman	5	31,347	6,269	Indiana St.	5	27,108	5,422
Brown	5	25,491	5,098	Jackson St.	4	69,143	17,286
Bryant	7	19,064	2,723	Jacksonville	5	13,291	2,658
Bucknell	5	17,632	3,526	Jacksonville St.	7	110,695	15,814
Butler	7	18,182	2,597	James Madison	7	147,076	21,011
Cal Poly	6	43,800	7,300	Lafayette	5	35,102	7,020
Campbell	6	26,194	4,366	Lamar	6	50,273	8,379
Central Ark.	6	49,426	8,238	Lehigh	5	48,124	9,625
Central Conn. St.	5	16,605	3,321	Liberty	7	105,215	15,031
Charleston So.	5	22,545	4,509	Maine	6	36,211	6,035
Charlotte	6	93,244	15,541	Marist	5	11,560	2,312
Chattanooga	6	59,534	9,922	McNeese St.	7	84,506	12.072
Citadel	6	78,932	13,155	Mercer	8	75,031	9,379
Coastal Caro.	7	52,278	7,468	Mississippi Val.	6	29,378	4,896
Colgate	6	27,131	4,522	Missouri St.	6	52,198	8,700
Columbia	5	28,051	5,610	Monmouth	4	14,266	3,567
Cornell	5	35,012	7,002	Montana	7	170,660	24,380
Dartmouth	6	34,844	5,807	Montana St.	6	118,222	19,704
Davidson	5	18,112	3,622	Morehead St.	7	30,477	4,354
Dayton	5	17,107	3,421	Morgan St.	4	14,382	3,596
Delaware	7	126,754	18,108	Murray St.	6	32,669	5,445
Delaware St.	4	8,438	2,110	N.C. A&T	6	81,443	13,574
Drake	6	19,122	3,187	N.C. Central	6	43,558	7,260
Duquesne	5	10,664	2,133	New Hampshire	6	52,467	8,745
Eastern III.	7	56,086	8,012	Nicholls St.	5	26,521	5,304
Eastern Ky.	6	51,700	8,617	Norfolk St.	7	57,215	8,174
Eastern Wash.	8	62,576	7,822	North Dakota	7	58,501	8,357
Elon	6	49,078	8,180	North Dakota St.	9	167,600	18,622
Florida A&M	5	55,848	11,170	Northern Ariz.	6	45,446	7,574
Fordham	7	43,940	6,277	Northern Colo.	7	26,764	3,823
Furman	5	41,494	8,299	Northwestern St.	6	44,940	7,490
Ga. Southern	6	88,968	14.828	Penn	5	59,680	11,936
Gardner-Webb	6	29,083	4,847	Portland St.	6	30,886	5,148
Georgetown	6	13,349	2,225	Prairie View	4	21,526	5,382
Grambling	4	35,671	8,918	Presbyterian	6	23,530	3,922

School	G	Attendance	Average	School	G	Attendance	Average
Princeton	5	42,195	8,439	Stetson	6	33,125	5,521
Rhode Island	5	28,135	5,627	Stony Brook	5	33,802	6,760
Richmond	6	51,576	8,596	Tennessee St.	5	57,309	11,462
Robert Morris	5	8,568	1,714	Tennessee Tech	6	51,106	8,518
Sacramento St.	6	47,207	7,868	Texas Southern	5	33.097	6,619
Sacred Heart	6	13,650	2,275	Towson	6	50,838	8,473
Saint Francis (PA)	6	8,221	1,370	UC Davis	6	37,990	6,332
Sam Houston St.	8	56,318	7,040	UNI	6	75,431	12,572
Samford	5	37,559	7,512	UT Martin	5	22,192	4,438
San Diego	6	19,139	3,190	Valparaiso	5	10,590	2,118
Sayannah St.	5	19,270	3,854	Villanova	5	45.687	9,137
South Carolina St.	6	71,279	11,880	VMI	6	30,278	5,046
South Dakota	6	48,568	8,095	Wagner	6	13,767	2,295
South Dakota St.	6	64,162	10,694	Weber St.	5	28,781	5,756
Southeast Mo. St.	5	20,825	4.165	Western Caro.	5	41,207	8,241
Southeastern La.	8	48,895	6,112	Western III.	6	33,150	5,525
Southern III.	6	51,325	8,554	William & Mary	6	58,346	9.724
Southern U.	5	100,536	20,107	Wofford	6	46,640	7,773
Southern Utah	5	21,832	4,366	Yale	5	99,045	19,809
Stephen F. Austin	5	48.418	9,684	Youngstown St.	7	94,539	13,506

2013 NCAA DIVISION II TEAM-BY-TEAM FOOTBALL ATTENDANCE

School	G	Attendance	Average	School	G	Attendance	Average
Adams St.	6	7,555	1,259	Colorado Mines	6	18,717	3,120
Albany St. (GA)	4	29,371	7,343	Colorado StPueblo	6	38,402	6,400
Alderson Broaddus	6	8,872	1,479	Concord	5	12,095	2,419
American Int'l	6	8,349	1,392	Concordia-St. Paul	6	7,737	1,290
Angelo St.	5	28.637	5,727	Delta St.	4	21,471	5,368
ArkMonticello	6	16,120	2,687	Dixie St.	5	17,876	3,575
Arkansas Tech	5	23,639	4,728	East Central	5	15,357	3,071
Ashland	5	17,939	3,588	East Stroudsburg	6	11,900	1,983
Assumption	4	7,300	1,825	Eastern N.M.	4	8.105	2,026
Augustana (SD)	6	20,016	3,336	Edinboro	5	17,297	3,459
Bemidji St.	5	6,219	1,244	Elizabeth City St.	5	23.993	4,799
Benedict	3	18,243	6,081	Emporia St.	5	30,045	6.009
Bentley	7	14,072	2,010	Fairmont St.	6	11.216	1,869
Black Hills St.	5	5,988	1,198	Fayetteville St.	5	24,818	4,964
Bloomsburg	7	21,290	3,041	Ferris St.	5	15.108	3,022
Bowie St.	5	7,174	1,435	Findlay	6	8,486	1,414
Brevard	4	8,533	2,133	Florida Tech	6	23,695	3,949
California (PA)	5	12,237	2,447	Fort Hays St.	6	18,443	3.074
Carson-Newman	6	20,227	3,371	Fort Lewis	5	5,809	1,162
Catawba	6	14,896	2,483	Fort Valley St.	3	24,732	8,244
Central Mo.	5	45,284	9,057	Gannon	5	6,668	1,334
Central Okla.	5	15,800	3,160	Glenville St.	5	7,217	1,443
Central St. (OH)	4	11,653	2,913	Grand Valley St.	9	91,045	10,116
Central Wash.	6	20.213	3,369	Harding	5	14,100	2,820
Chadron St.	5	10,737	2,147	Henderson St.	6	27,327	4,555
Charleston (WV)	4	6.512	1,628	Hillsdale	6	9,527	1.588
Cheyney	6	7,408	1,235	Humboldt St.	5	20,049	4,010
Chowan	4	7.078	1.770	Indiana (PA)	5	16,313	3,263
Clarion	6	15,446	2,574	Indianapolis	7	27,714	3,959
Clark Atlanta	6	27,438	4,573	Johnson C. Smith	6	17,722	2,954
Colorado Mesa	5	16,181	3,236	Kentucky St.	5	35,654	7,131

School	G	Attendance	Average	School	G	Attendance	Average
Kutztown	5	18,640	3,728	Shaw	4	19.673	4,918
Ky. Wesleyan	6	3,775	629	Shepherd	7	34,919	4,988
Lake Erie	б	5,409	902	Shippensburg	5	29,496	5,899
Lane	5	5,783	1,157	Simon Fraser	5	3,051	610
Lenoir-Rhyne	9	42,688	4,743	Sioux Falls	5	14,730	2,946
Lincoln (MO)	5	10,783	2,157	Slippery Rock	5	34,411	6,882
Lincoln (PA)	4	3,910	978	South Dakota Mines	5	11,573	2,315
Lindenwood (MO)	5	12,739	2,548	Southeastern Okla.	6	14,974	2,496
LIU Post	5	13,147	2,629	Southern Ark.	5	23,679	4,736
Livingstone	4	8,844	2,211	Southern Conn. St.	5	13,145	2,629
Lock Haven	6	11,585	1,931	Southwest Baptist	5	8,680	1,736
Malone	5	7,200	1,440	Southwest Minn. St.	5	14,696	2,939
Mars Hill	5	15,718	3,144	Southwestern Okla.	5	21,967	4,393
Mary	6	13,062	2,177	St. Anselm	6	5,325	888
McKendree	5	5,689	1,138	St. Augustine's	5	9,871	1,974
Mercyhurst	4	5,758	1,440	St. Cloud St.	6	19,651	3,275
Merrimack	5	7,381	1,476	St. Joseph's (IN)	7	15,655	2,236
Michigan Tech	5	10,497	2,099	Stillman	6	16,357	2,726
Midwestern St.	5	36,311	7,262	Stonehill	5	7,291	1,458
Miles	3	22,123	7,374	Tarleton St.	4	20,802	5,201
Millersville	6	13,113	2,186	Tex. A&M-Commerce	5	21,673	4,335
Minn. Duluth	6	21,150	3,525	Tex. A&M-Kingsville	5	48,069	9,614
Minn. St. Mankato	6	21,035	3,506	Tiffin	5	3,407	681
Minn. St. Moorhead	5	5,020	1,004	Truman	6	16,852	2,809
MinnCrookston	6	3,606	601	Tusculum	6	17.838	2,973
Minot St.	5	9,211	1,842	Tuskegee	3	44,861	14,954
Missouri S&T	5	10,800	2,160	UNC Pembroke	5	23,218	4,644
Mo. Southern St.	5	24,355	4,871	Upper Iowa	6	6,722	1,120
Mo. Western St.	6	31,376	5.229	Urbana	5	9,119	1,824
Morehouse	3	29,193	9.731	Valdosta St.	5	22,684	4,537
N.M. Highlands	5	7,147	1,429	Virginia St.	4	18,188	4,547
NebKearney	6	16,980	2,830	Virginia Union	5	17,462	3,492
New Haven	6	17,788	2,965	Walsh	5	9,037	1,807
Newberry	6	17,730	2,955	Washburn	6	28,795	4,799
North Ala.	6	59,450	9,908	Wayne St. (MI)	5	16,393	3,279
North Greenville	5	21,190	4,238	Wayne St. (NE)	6	10,122	1,687
Northeastern St.	6	11,270	1,878	West Ala.	7	30,005	4,286
Northern Mich.	5	13,908	2,782	West Chester	7	31,853	4,550
Northern St.	6	19,266	3,211	West Ga.	6	26,244	4,374
Northwest Mo. St.	9	54,735	6,082	West Liberty	5	5,155	1,031
Northwood (MI)	5	9,800	1,960	West Tex. A&M	5	43,834	8,767
Notre Dame (OH)	5	7,480	1,496	West Va. Wesleyan	5	2,820	564
Ohio Dominican	5	8,629	1.726	West Virginia St.	5	3,616	723
Okla. Panhandle	4	5,591	1,398	Western N.M.	4	2,133	533
Ouachita Baptist	5	21,027	4,205	Western Ore.	5	10,594	2,119
Pace	4	4,416	1,104	Western St.	5	4,632	926
Pittsburg St.	5	50,152	10,030	William Jewell	6	7,525	1,254
Quincy	5	3,776	755	Wingate	5	10.928	2,186
Saginaw Valley	5		7,027	Winona St.	5	15,957	3,191
Seton Hill	5	5,250	1,050	Winston-Salem	6	35,329	5,888

2013 NCAA DIVISION III TEAM-BY-TEAM FOOTBALL ATTENDANCE

School	G	Attendance	Average	School	G	Attendance	Average
Adrian	5	8.534	1.707	Curry	5	6,654	1,331
Albion	5	13,998	2.800	Defiance	5	12,980	2,596
Albright	6	14.586	2,431	Delaware Valley	6	11,700	1,950
Alfred	7	18.045	2.578	Denison	5	9,820	1,964
Allegheny	5	5.810	1,162	DePauw	5	14,482	2,896
Alma	5	5,926	1,185	Dickinson	5	10,000	2,000
Amherst	4	7,565	1,891	Dubuque	5	16,255	3,251
Anderson (IN)	5	6,300	1,260	Earlham	5	5,837	1,167
, ,	4	4,905	1,200	East Tex. Baptist	4	9.252	2.313
Anna Maria	5	6,443	1,220	Elmhurst	4	7,369	1,842
Augsburg	5	9,052		Emory & Henry	5	22,737	4,547
Augustana (IL)	5	3,911	1,810 782	Endicott	6	11,595	1,933
Aurora	5	,	1,250	Eureka	5	6.783	1,357
Austin	5	6,250 8,175	1,635	FDU-Florham	5	9,671	1,934
Averett Baldwin Wallace	5		4,574		5	10.837	2,167
		22,870		Ferrum	5	5,500	1,100
Bates	4	8,096	2,024	Fitchburg St.	4		
Becker	5	6,434	1,287	Framingham St.		4,534	1,134
Beloit	5	6,000	1,200	Frank. & Marsh.	5	8,791	1,758
Benedictine (IL)	5	7,005	1,401	Franklin	6	20,925	3,488
Berry	4	12,889	3,222	Frostburg St.	5	9,361	1,872
Bethany (WV)	5	4,473	895	Gallaudet	5	5,103	1,021
Bethel (MN)	8	38,054	4,757	Geneva	5	26,788	5,358
Birmingham-So.	4	7,722	1,931	Gettysburg	5	10.978	2,196
Bluffton	5	9,000	1,800	Greensboro	5	7,793	1,559
Bowdoin	4	8,508	2,127	Greenville	5	3,000	600
Bridgewater (VA)	5	9,206	1,841	Grinnell	4	2,076	519
Bridgewater St.	5	5,505	1,101	Grove City	5	16,800	3,360
Brockport	6	11,800	1,967	Guilford	5	7,055	1,411
Buena Vista	5	11,565	2,313	Gust. Adolphus	5	12,303	2,461
Buffalo St.	5	6,447	1,289	Hamilton	4	3,270	818
Cal Lutheran	4	12,578	3,145	Hamline	5	6,574	1,315
Capital	5	5,777	1,155	Hampden-Sydney	6	22,068	3,678
Carleton	5	9,111	1,822	Hanover	5	10,568	2,114
Carnegie Mellon	4	7,796	1,949	Hardin-Simmons	5	11,747	2,349
Carroll (WI)	6	8,310	1,385	Hartwick	5	4,902	980
Carthage	5	5,500	1,100	Heidelberg	5	13,772	2,754
Case	.4	6,419	1,605	Hendrix	6	9,374	1,562
Castleton	5	9,631	1,926	Hiram	5	3.541	708
Catholic	5	11,310	2,262	Hobart	6	6,928	1,155
Central (IA)	5	7,000	1,400	Hope	5	11,379	2,276
Centre	5	5,680	1,136	Howard Payne	5	14,325	2,865
Chapman	5	15,119	3,024	Huntingdon	5	10,530	2.106
Chicago	4	7,196	1,799	Husson	5	7,100	1,420
Chris. Newport	5	23,399	4,680	III. Wesleyan	6	11.300	1,883
Claremont-M-S	4	1,814	454	Illinois Col.	4	5,850	1,463
Coast Guard	5	11,650	2,330	Ithaca	6	19,660	3,277
Coe	5	18,568	3,714	John Carroll	5	13,396	2,679
Colby	4	5,600	1,400	Johns Hopkins	6	9,535	1,589
Concordia (WI)	5	4,268	854	Juniata	5	5,277	1,055
Concordia Chicago	5	2,750	550	Kalamazoo	5	4,121	824
Concordia-M'head	5	22,135	4,427	Kean	5	7.030	1.406
Cornell College	4	4.760	1,190	Kenyon	5	3,670	734
Crown (MN)	5	4,136	827	King's (PA)	5	13.471	2.694
		.,.50	02,	1211/23 (171)		15,171	2.07

School	G	Attendance	Average	School	G	Attendance	Average
Knox	5	4,425	885	Pacific (OR)	5	11,310	2,262
La Verne	5	6,602	1,320	Pacific Lutheran	4	11,103	2,776
LaGrange	5	5,717	1,143	Plymouth St.	5	7,319	1,464
Lake Forest	.5	5,247	1,049	Pomona-Pitzer	5	3,135	627
Lakeland	5	4.163	833	Puget Sound	4	4,646	1,162
Lawrence	5	5,173	1,035	Randolph-Macon	5	13,729	2,746
Lebanon Valley	6	13,900	2,317	Redlands	4	7,682	1,921
Lewis & Clark	5	9,489	1,898	Rensselaer	5	6,015	1,203
Linfield	6	13,932	2,322	Rhodes	5	16,072	3,214
Loras	5	5,366	1,073	Ripon	5	9,250	1.850
Louisiana Col.	5	18,327	3,665	Rochester (NY)	4	6,900	1,725
Luther	5	8,923	1,785	Rockford	5	1,855	371
Lycoming	5	12,070	2,414	Rose-Hulman	5	6,800	1,360
Macalester	5	3,001	600	Rowan	6	19,355	3,226
MacMurray	5	3,854	771	Saint John's (MN)	5	36,822	7,364
Maine Maritime	5	3,370	674	Salisbury	5	8,435	1,687
Manchester	6	14,428	2,405	Salve Regina	5	10,897	2,179
	5	1,160	2,403	Sewanee	5	17,140	3,428
Maranatha Baptist	5	9,098	1.820	Shenandoah	5	10,668	2,134
Marietta	6		333	Simpson	5	15,757	3,151
Martin Luther		1,997		Southwestern (TX)	5	16,445	3,131
Mary Hardin-Baylor	10	41,563	4,156		6		2,073
Maryville (TN)	4	12,253	3,063	Springfield	5	12,435	
Mass. Maritime	5	8,061	1,612	St. John Fisher		15,629	3,126
McDaniel	6	25,182	4,197	St. Lawrence	5	6,043	1,209
Merchant Marine	4	10,600	2,650	St. Norbert	5	6,169	1.234
Methodist	5	5,537	1,107	St. Olaf	5	9,215	1,843
Middlebury	4	8,915	2,229	St. Scholastica	5	3,719	744
Millikin	5	13,300	2,660	St. Thomas (MN)	5	19,825	3,965
Millsaps	5	3,907	781	St. Vincent	5	2,919	584
MinnMorris	4	2,817	704	Stevenson	6	11,410	1,902
Misericordia	6	7,200	1,200	Sul Ross St.	4	5,800	1,450
Mississippi Col.	6	24,166	4,028	SUNY Cortland	5	9,828	1,966
MIT	4	3,010	753	SUNY Maritime	5	10,040	2,008
Monmouth (IL)	6	7,150	1,192	Susquehanna	4	9,130	2,283
Montclair St.	4	10,760	2,690	TCNJ	5	7,708	1,542
Moravian	5	9,023	1,805	Texas Lutheran	3	9,075	3,025
Morrisville St.	5	5,114	1,023	Thiel	5	5,403	1,081
Mount Ida	5	3,249	650	Thomas More	4	10,466	2.617
Mount Union	10	33,893	3,389	Trine	5	19,442	3,888
Mt. St. Joseph	5	8,196	1,639	Trinity (CT)	4	15,584	3,896
Muhlenberg	6	13,246	2,208	Trinity (TX)	5	9,418	1,884
Muskingum	5	6,508	1,302	Tufts	4	5,433	1,358
N.C. Wesleyan	5	4,496	899	UMass Dartmouth	5	4,475	895
Neb. Wesleyan	6	6,061	1,010	Union (NY)	5	6,938	1,388
Nichols	5	4,294	859	Ursinus	5	13,472	2,694
North Central (IL)	7	19,517	2,788	Utica	6	11,121	1,854
North Park	6	11,018	1,836	Wabash	6	25,913	4,319
Northwestern-St. Paul	5	7,579	1,516	Wartburg	5	16,101	3,220
Norwich	5		2,368	Wash. & Jeff.	4	10,496	2,624
Oberlin	5		1,152	Wash, & Lee	5	9,535	1,907
Occidental	5	10,259	2.052	Washington-St. Louis	5	6,088	1,218
Ohio Northern	5		2,083	Waynesburg	5	7,750	1,550
Ohio Wesleyan	5		3,154	Wesley	7	8,457	1,208
Olivet	5	/	1.738	Wesleyan (CT)	4		3,725
Otterbein	6	/	1,661	Western Conn. St.	4	6,150	1,538
	-	,,,,,	-,		-	- ,	

School	\mathbf{G} A	ttendance	Average	School	\mathbf{G}	Attendance	Average
Western New Eng.	5	9,084	1,817	WisLa Crosse	6	14,370	2,395
Westfield St.	5	8,181	1,636	WisOshkosh	5	11,463	2,293
Westminster (MO)	5	1,875	375	WisPlatteville	5	17,525	3,505
Westminster (PA)	5	9,491	1,898	WisRiver Falls	5	8,657	1,731
Wheaton (IL)	5	16,456	3,291	WisStevens Point	5	11,519	2,304
Whittier	4	4,035	1,009	WisStout	5	8,986	1,797
Whitworth	6	11,805	1,968	WisWhitewater	9	45,571	5,063
Widener	5	13,355	2,671	Wittenberg	6	15,526	2,588
Wilkes	5	5,060	1,012	Wm. Paterson	5	3,050	610
Willamette	6	12,904	2,151	Wooster	5	14,233	2,847
Williams	4	6,028	1,507	Worcester St.	5	7,000	1,400
Wilmington (OH)	5	4,689	938	WPI	5	9,099	1,820
Wis. Lutheran	5	3,438	688				
WisEau Claire	4	11,831	2,958				

2013 NCAA RECLASSIFYING TEAM-BY-TEAM FOOTBALL ATTENDANCE

School	\mathbf{G}	Attendance	Average	School	G	Attendance	Average
Abilene Christian	4	28,355	7,089	McMurry	5	10566	2,113
Georgia St.	7	109,039	15,577	Old Dominion	6	120,708	20,118
Incarnate Word	6	22.626	3.771	UTSA	6	175.282	29.214